

G OPEN ACCESS

Citation: Vandbakk K, Welde B, Kruken AH, Baumgart J, Ettema G, Karlsen T, et al. (2017) Effects of upper-body sprint-interval training on strength and endurance capacities in female crosscountry skiers. PLoS ONE 12(2): e0172706. doi:10.1371/journal.pone.0172706

Editor: Laurent Mourot, University of France Comté, FRANCE

Received: August 13, 2016

Accepted: February 8, 2017

Published: February 27, 2017

Copyright: © 2017 Vandbakk et al. This is an open access article distributed under the terms of the Creative Commons Attribution License, which permits unrestricted use, distribution, and reproduction in any medium, provided the original author and source are credited.

Data Availability Statement: All relevant data are within the paper and its Supporting Information files.

Funding: The author(s) received no specific funding for this work.

Competing interests: The authors have declared that no competing interests exist.

RESEARCH ARTICLE

Effects of upper-body sprint-interval training on strength and endurance capacities in female cross-country skiers

Kristine Vandbakk¹, Boye Welde^{1,2}*, Andrea Hovstein Kruken³, Julia Baumgart⁴, Gertjan Ettema⁴, Trine Karlsen^{3,5}, Øyvind Sandbakk⁴

1 Department of Sports Science and Physical Education, Nord University, Levanger, Norway, 2 School of Sport Sciences, UiT The Arctic University of Norway, Tromsø, Norway, 3 K.G. Jebsen Center of Exercise in Medicine, Department of Circulation and Medical Imaging, Faculty of Medicine and Health Science, NTNU, Norwegian University of Science and Technology, Trondheim, Norway, 4 Centre for Elite Sports Research, Department of Neuromedicine and Movement Science, Faculty of Medicine and Health Science, Norwegian University of Science and Technology, Trondheim, Norway, 5 St. Olav's Hospital, Trondheim University Hospital, Trondheim, Norway

* boye.welde@nord.no

Abstract

This study compared the effects of adding upper-body sprint-intervals or continuous double poling endurance training to the normal training on maximal upper-body strength and endurance capacity in female cross-country skiers. In total, 17 female skiers (age: 18.1±0.8yr, body mass: 60±7 kg, maximal oxygen uptake (VO_{2max}): 3.30±0.37 L⁻min⁻¹) performed an 8week training intervention. Here, either two weekly sessions of six to eight 30-s maximal upper-body double poling sprint-intervals (SIG, n = 8) or 45-75 min of continuous low-tomoderate intensity double poling on roller skis (CG, n = 9) were added to their training. Before and after the intervention, the participants were tested for physiological and kinematical responses during submaximal and maximal diagonal and double poling treadmill roller skiing. Additionally, we measured maximal upper-body strength (1RM) and average power at 40% 1RM in a poling-specific strength exercise. SIG improved absolute VO_{2max} in diagonal skiing more than CG (8% vs 2%, p<0.05), and showed a tendency towards higher bodymass normalized VO_{2max} (7% vs 2%, p = 0.07). Both groups had an overall improvement in double poling peak oxygen uptake (10% vs 6% for SIG and CG) (both p<0.01), but no group-difference was observed. SIG improved 1RM strength more than CG (18% vs 10%, p<0.05), while there was a tendency for difference in average power at 40% 1RM (20% vs 14%, p = 0.06). Oxygen cost and kinematics (cycle length and rate) in double poling and diagonal remained unchanged in both groups. In conclusion, our study demonstrates that adding upper-body sprint-interval training is more effective than continuous endurance training in improving upper-body maximal strength and VO_{2max}.

Introduction

Cross-country skiing involves upper-, lower- or whole-body exercise in the different techniques employed in varying terrain. It is one of the most demanding endurance sports, and elite cross-country skiers display some of the highest ever reported maximal oxygen uptake values (VO_{2max}) [1–3]. Although VO_{2max} is most often reached in the diagonal (DIA) technique, peak oxygen uptake in other skiing techniques [3–5], as well as skiing efficiency [6–8] and upper-body power [9–12] are additional factors of importance for skiing performance.

In classical style cross-country skiing, DIA and double poling (DP) are the main techniques used in competitions, and for that reason they have been frequently used in the testing of elite skiers' physiological capacities [13, 14]. Typically, skiers employ DP for skiing on flat terrain, while DIA is preferred on steeper uphills [15]. Since all propulsion in DP is exerted through the poles, the contribution of upper-body power to overall work in this technique is especially important. In fact, the upper-body produces approximately 50% of the external power in DP, and is additionally important in the transfer of potential and rotational energy (i.e., originally produced by the lower limbs in the repositioning phase) to poling power [16]. As sex differences in cross-country skiers become more pronounced with increasing power contribution from the upper-body [17], women may have a particularly large potential to improve their upper-body capacity and DP performance.

In a previous study, 20 weeks with added focus on continuous low-to-moderate intensity DP improved 10 km classical time-trial performance and gave large morphological and metabolic adaptations in the specific upper-body musculature in male elite cross-country skiers [18]. This highlights a large potential for adaptations in the upper-body of well-trained skiers. However, training at higher intensity could be more effective for boosting such endurance adaptations [19-21]. For example, in Zinner et al. [22] untrained men carried out six sprintinterval training (SIT) sessions with 4–6 x 30-s all-out sprints in an arm cranking and leg cycling mode. They concluded that the primary mechanism of adaptation to SIT in both modes was enhancement of aerobic energy production [22]. However, SIT was not compared to training at other intensities. While Nilsson et al. [23] revealed that six weeks of repeated 20-s maximal sprints in an upper-body mode improved work economy and 6-min performance to a similar extent as 180-s intervals, the only previous comparisons between SIT and continuous endurance training were done using leg exercise [24, 25]. These studies show that skeletal muscle and metabolic adaptations, as well as exercise performance, were improved to a similar extent in both training protocols. Hence, SIT may be a time-efficient strategy comparable to traditional endurance exercise with respect to training adaptations.

Therefore, the overall aim of this study was to compare the effects of adding upper-body sprint-intervals or continuous double poling endurance training to the normal training on maximal upper-body strength and endurance capacity in female cross-country skiers.

Methods

Participants

Initially, 21 highly-trained female junior cross-country skiers volunteered to participate in the study. Throughout the study period, four participants dropped-out or were excluded due to illness or insufficient compliance to training. Thus, in total 17 participants were included for the statistical analyses. The participants were students at two Norwegian high schools with a specialized program for cross-country skiing. All participants had regularly trained and competed in the sport of cross-country skiing for >5 years and ranged from being among the best juniors in the world to being top 30 in Norway. The participants mean age (18±1 yr), body-mass (60

 \pm 7 kg), body height (166 \pm 5 cm) and training hours of the last season (504 \pm 92 hr) were not significantly different between groups at inclusion (all p<0.05).

Ethics statement

The study was considered by the Regional Ethics Committee, Trondheim, Norway and approved by The Norwegian Data Protection Authority. All subjects signed an informed consent form before the experiment and were made aware that they could withdraw from the study at any point without providing an explanation. Five of the participants were below 18 years old and, consequently, one of their parents provided parental consent for participation in the study. The study was conducted in accordance with the Declaration of Helsinki.

Procedures

The investigation took place from June 2014 to November 2014. In June, all participants were familiarized to test procedures and apparatus to minimize a learning effect from testing. Thereafter, skiers at one of the schools were allocated to a sprint-interval group (SIG, n = 8), whereas the skiers at the other school were designated to a control group (CG, n = 9). During an 8-week intervention period participants added either two weekly sessions of six to eight 30-s upperbody sprint intervals at maximal effort (SIG) or a 45-75 min session of continuous low-to-moderate intensity DP on roller skis (CG) to their normal training each week. Pre-testing was conducted in August and post-testing in October/ November using an identical 2-day protocol. On test day 1, maximal upper-body strength (1RM) and average power at 40% 1RM (P_{40}) in a poling-specific strength exercise was measured. On test day 2, the participants were tested for physiological and kinematical responses during submaximal and maximal DIA and DP treadmill roller skiing. These two techniques are the most frequently employed classical techniques [13, 14] and they are used in different types of terrain [15]; DP on relatively flat terrain and DIA on steeper uphills. Another main reason for examining these two techniques is the difference in contribution from the upper-body, thereby allowing us to compare the effects of added upperbody training on modes where the arms and legs are of various importance. A standardized tapering period before the testing days was performed.

Training intervention

In cooperation with the coaches at both schools, the pre-training (summer training) was standardized such that all skiers had approximately 1-2 high-intensity endurance sessions per week (these were normally executed as 2-8 min intervals or as simulated 15-30 min competitions at 88–97% of HR_{max}), and 1 session per week with general strength exercises. The skiers did not perform SIT training or sessions with DP only during the summer. All skiers were instructed to carry out 2-3 sessions per week with roller-ski skating or classic skiing during the summer period. The total amount of training was individualized, meaning that the skiers did not all have exactly the same number of training hours. Low-intensity training accounted for the main individual differences in total training. During the intervention, the participants in SIG added two weekly sessions of six to eight 30-s upper-body sprint-intervals of maximum sustainable effort (isoeffort), separated by 2-3 min active rest (i.e. 15-20 min total work duration was logged as SIT for each session, see ref. 20). To facilitate variation in the training stimuli, the sprint-interval training was performed in two different modes each week; one while uphill DP on roller skis, and the other on a roller board in a kneeling position which has previously shown similar movement patterns and muscle activation as DP [12]. Each session included at least 20 min of a warm-up (~65% of maximal heart rate (HR_{max})). SIG progressively increased the number of intervals from six to eight throughout the intervention period. To facilitate sufficient

resistance (high power output) in the roller board sessions throughout the period, the angle of the ramp was increased stepwise according to the athletes' physical progression. The participants had to complete at least 12 (75%) out of 16 sprint-interval training-sessions to be included for the statistical analyses. The participants in the CG added 45-75 min sessions of continuous low-intensity DP on roller skis (60-81% of HR_{max}). Training progression was accomplished by increasing the DP time from 45-min the first two training weeks, to 55-min in week 3-4, 65-min in week 5-6, and to 75-min the last two training weeks. These sessions were often incorporated in a 1.5-2 hours low-intensity classical roller skiing training. To be included for the statistical analyses, the participants had to complete at least 6 (75%) out of 8 DP sessions. Since we aimed to examine the actual effects of upper body sprint-intervals and not the effect of added upper-body load, we also added the load of the CG by increasing the amount of endurance training with an upper-body dominant mode (i.e, DP). We compared the SIT sessions with continuous low-to-moderate intensity DP by TRIMP-scores according to Bannister [26]. The calculated TRIMP-score for one session of 45-75 min of continuous DP was similar to two sessions of SIT with 6-8 repetitions of 30-sec sprints (i.e., TRIMP ranged between 3 and 4 for both sessions, dependent on the total time spent as DP and number of repetitions of SIT). This was in accordance with our pilot testing, where the athletes subjectively rated higher costs to perform the 45-75 min continuous DP sessions at low- to moderate-intensity than the 3-4 min of total work per SIT session. Overall, the TRIMP calculations and the subjects' feedback provided the rational for adding 16 sprint-intervals and 8 continuous DP sessions. However, we are aware that the TRIMP score is not validated for upper-body work and we do not know if the heart rate used to classify upper-body DP is similar as compared to running or whole body exercise.

Training plans, a training diary, and written instructions about how to record training were provided and explained to the participants. Training data were recorded based on the participants own online training diaries (Olympiatoppens treningsdagbok, Lyymp AS, Norway). Intensity and type of exercise, including endurance, speed and strength training were registered as following: endurance training intensity was categorized into three intensity zones based on HR, according to a modification of the Norwegian Olympic system's intensity scale [27], with the methodology previously reported as valid [28]. Low-intensity training was performed at 60–81% of HR_{max}, moderate-intensity training at 82–87% of HR_{max} and high-intensity training at 88–97% of HR_{max}. Strength training was categorized into maximal strength training (\geq 85% 1RM) and submaximal strength training (<60% 1RM); speed training (<10 second) and SIT (30-s) were recorded including the breaks between sets.

Test protocols

Each participant arrived in the laboratory at the same time of day for both trials. Over the 24 h preceding the first experimental trial, each participant had instructions of eating their normal diet as preparing to a sprint competition and the subjects replicated this diet before the second trial. Participants self-reported having not taken any supplements in the 1 month before or during the study. Subjects arrived for testing in a rested and hydrated state, at least 2 h post-prandial and having avoided strenuous exercise, caffeine, and alcohol in the 24 h preceding the test sessions. Supplementation during the tests was restricted to sports drink.

Strength and power tests. The poling specific strength and power exercise test was performed while sitting on an upraised adjustable bench placed in front of a multi cable apparatus (Beach Mountain AS, Norway) with custom made grips and straps attached to the cord [29]. The back rest was at a ~120° angle with the seat. The skier sat on the bench with a ~90° angle at the knees and was strapped around the hips to isolate the upper-body. The friction in the

pulldown apparatus, as measured with the Noraxon force cell, did not change with increasing weight. For the analysis of average power, a linear encoder was used (Muscle Lab Power, Ergotest Innovation AS, Porsgrunn, Norway) and the data processed with the associated computer software program (MuscleLab 3010E, software version 7.17; Ergotest Technology AS).

Warm-up consisted of 10-min running on a treadmill (~65% of HR_{max}) followed by four sets of exercise-specific warm-up with gradually increasing load: two sets of ten repetitions at 40%, five repetitions at 60% and three repetitions at 80% of the expected 1RM [30]. The participants were holding a handlebar specifically designed to imitate the grip on poles in crosscountry skiing, starting with the arms extended at shoulder level. During the last part of the pull-down the elbow joint should be extended more than 90° to be accepted, with the wrist reaching the trochanter major. The first attempt was performed with a load of 2.5 kg below the expected 1RM. After each successful attempt, the load was increased by 1 to 5 kg until the subject failed to lift the load correctly. The rest period between each attempt was 2 min. After a 10-min break, the average power (P₄₀) in one pull-down at 40% of 1RM performed with maximal speed was measured. Two trials with two minutes of rest in between were performed and the best attempt was used for further analyses.

Treadmill tests. The roller ski tests were performed on a 2.5 x 3.5-m motor-driven treadmill (Rodby, Sodertalje, Sweden) while following security procedures described in detail previously [31]. To exclude possible variations in rolling resistance, all skiers used the same pair of Pro-ski classic roller skis with standard wheels (C2 Classic Pro-Ski, Sterners, Nyhammar, Sweden) and the same Rottefella binding system (Rottefella AS, Klokkartstua, Norway). For the determination of cycle characteristics during each test in each technique, a Sony video camera (Sony Handycam DCR-VX2000E, Sony Inc., Tokyo, Japan) was fixed on the side of the treadmill, enabling full view of the participants and the movement range of the poles. The video recordings were analyzed utilizing the Dartfish Pro 4.5 program (Dartfish Ltd, Fribourg, Switzerland). One cycle encompassed one right and one left pole push-off; cycle length was obtained by multiplying cycle time with the speed of the treadmill belt and cycle rate as the reciprocal of cycle time.

Respiratory variables were measured using open-circuit indirect calorimetry. Expired gas was passed through a mixing chamber and analyzed continuously (Oxycon Pro, Jaeger GmbH, Hoechberg, Germany). Before each test, the instruments were calibrated according to standard procedures. Heart rate (HR) was recorded continuously with a Polar S610i monitor (Polar Electro Oy, Kempele, Finland) synchronized with the Oxycon Pro system. Capillary blood lactate concentration (BLa) was measured using the validated Lactate Pro LT-1710*t* kit (ArkRay Inc, Kyoto, Japan) [32]. Rating of perceived exertion (RPE) was assessed utilizing the 6–20 point Borg Scale [33]. Body-mass was measured on the Kistler force plate (Kistler 9286AA, Kistler instrument Corp., Winterthur, Switzerland).

Following 10 min of treadmill warm-up (65% of HR_{max}), each participant performed six 5-min stages of roller skiing at constant speed, alternating between the DP (at an incline of 3%) and DIA (12% incline) techniques (i.e., such that the six stages were performed in the order DP-DIA-DP-DIA-DP-DIA). A 2-min active break was given between each stage. The speed of the first stage corresponded to ~65% of participants' maximal HR (6–8 km h⁻¹ in DP and 5–6 km h⁻¹ in DIA). The speed was increased by 2 km h⁻¹ in DP and 1 km h⁻¹ in DIA for each stage. The final minute at the speed of 10 km h⁻¹ in DP and of 7 km h⁻¹ in DIA was used for analyses of respiratory variables, in which oxygen cost determined work economy, as well as for examining cycle length and cycle rate according to calculations presented elsewhere [34]. Directly after completion of the test, BLa was assessed, and participants reported their RPE. This procedure was identical at pre- and post-testing.

The participants had 10 min of recovery after the submaximal tests before (1) completing an incremental test to exhaustion in DP, followed by a ~20 min recovery period (in which the last 3–5 min was easy DIA) and then (2) completed an incremental test to exhaustion in DIA. The recovery phase between the incremental tests was based on recovery time between final heats in cross-country sprint skiing competitions, and regarded long enough to prevent accumulation of fatigue [35, 36]. The incremental test in DP was performed with an initial speed of 12 km h⁻¹ and increased by 2 km h⁻¹ after the first minute up to 14 km h⁻¹, and thereafter increased by 1 km h⁻¹ every minute until exhaustion. During DIA, the initial speed of 8 km h⁻¹ was increased by 1 km h⁻¹ every minute until volitional exhaustion. Exhaustion was defined as the time-point at which the skiers were no longer able to keep the forefoot in front of a marker on the treadmill. Peak treadmill speed was calculated as $v_f + [(t \cdot T^{-1}) \cdot v_d]$, where v_f was the velocity associated with the final workload, t the duration for which this maximal workload was maintained, T the duration of each individual level of workload, and v_d the difference in the velocities at which the final two workloads were performed [37]. Respiratory variables were continuously monitored and the average value of the three highest 10-s values measured successively defined as peak values. BLa was measured one minute after completion of each peak test and participants were immediately after asked to rate both muscular and cardiovascular exhaustion following the Borg RPE scale. Peak kinematics were measured during the last completed workload.

Statistical analyses

All data were checked for normality by calculating *Z*-scores for skewness and kurtosis (criteria *Z*-value = -1.96 < Z < 1.96). Data are presented as mean and standard deviations (SD). Possible differences between groups at pre-test were checked by using an independent sample t-test procedure. Pre- to posttest changes within groups were tested by the paired samples t-test procedure. To investigate between group effects, univariate ANOVA with gain score (posttest-pretest) as the dependent variable, were performed. The between group differences at pre-test in one case, necessitated the use of an ANCOVA with pretest score as a covariate variable. For variables that did not meet the requirements for normality, within and between group effects were investigated by Wilcoxon Test and Mann-Whitney U Test procedures. Statistical significance was set at an alpha level of 0.05. All statistical analyses were performed as two-tailed tests. Repeated measurements of the physiological and kinematical variables used in this study showed intraclass correlation coefficients > 0.95. All statistical analyses were performed using the SPSS 21.0 Software for Windows (SPSS, Inc., Chicago, IL) and Office Excel 2010 (Microsoft Corporation, Redmond, WA).

Results

Training data

The average weekly distribution of training in the different exercise types is displayed in Table 1. There were no differences between SIG and CG in the time spent in different exercise modalities of endurance training, with 28 and 32% roller ski classic, 23 and 20% roller ski skating, 44 and 46% running and the remainder (5 and 3%) done in other modes such as cycling and kayaking, respectively. The compliance to the intervention was 83% in SIG and 77% in CG. The missing sessions were due to sickness (colds) and minor injuries and the compliance in both groups is regarded sufficiently high for such athletes; refraining from training when ill or injured reflects their normal life conditions as athletes. During the intervention, more SIT and speed training was conducted in SIG (both p < 0.001), while CG performed more submaximal strength training and moderate-intensity training (both p < 0.05). This was mainly due to one weekly session of



	Sprint interval group (SIG, n = 8)		Control group (CG, n = 9)
	Mean±SD	%	Mean±SD	%
Low-intensity training	9:48±1:57	72.9	10:10±2:54	73.1
Moderate-intensity training	0:25±0:08	3.1	0:37±0:14 [#]	4.4
High-intensity training	0:38±0:07	4.6	0:36±0:10	4.3
Sprint-interval training	0:30±0:11 ^{##}	3.7	0:00±0:01	0.0
Maximal strength training	0:32±0:09	4.0	0:45±0:13	5.4
Submaximal strength training	0:43±0:24	5.3	1:08±0:19 [#]	8.2
Speed training	0:22±0:04 ^{##}	2.7	0:08 ± 0:07	1.0
Plyometrics	0:09±0:22	1.1	0:14±0:13	1.7
Mobility training	0:13±0:21	1.6	0:08±0:07	1.0
Other	0:07±0:06	0.9	0:08 ± 0:15	1.0
TOTAL	13:27±2:26	100.0	13:54±3:44	100.0

Table 1. Weekly endurance, strength, speed training, plyometric and mobility training during the 8-week intervention training period in 17 highly trained female cross country skiers (hh:mm and percent).

SIG, sprint-interval training group; CG, control group; Low-intensity training at 60–81% of HR_{max}; Moderate-intensity training at 82–87% of HR_{max}; High-intensity training at 88–97% of HR_{max}; Sprint-interval training with all-effort bouts of approx. 30-s; Maximal strength training at \geq 85% of 1RM (4–5 repetition, 3–5 set with >2min rest between); Submaximal strength training at <60% of 1RM (12–18 repetitions, 3–4 set with 1–1.5 min rest between); Speed training with all-effort bouts of <10-s. Significant differences between training groups during the intervention period [#]p<0.05

^{##}p<0.001.

doi:10.1371/journal.pone.0172706.t001

DP added in the intervention. Rough retrospective training diary analyses of the 8-weeks prior to the beginning of the study assured that the basic training patterns did not differ from the intervention period, and that upper-body SIT and regular DP sessions were not performed in any of the groups preceding the intervention.

Strength and power tests

There were no significant changes in body-mass from pre to post-test neither within nor between groups (CG: +0.3±1.5 kg, SIG: +0.9±1.1 kg) (all p>0.05). Pre- and post-test scores for 1RM and P₄₀ are shown in **Fig 1A–1D**. The 1RM improved more for SIG than CG with significant increases within both groups (18% (7.9±3.0 kg) versus 10% (4.7±2.7 kg), all p<0.035). P₄₀ tended to increase more in SIG than CG (20% (34.9±11.1 W) versus 14% (22.8±13.0 W), p = 0.057) with significant increases within both groups (both p<0.001).

Roller ski tests

Maximal physiological and kinematical responses at pre-and post-tests conditions are displayed for DIA in Table 2 and Fig 2A–2D and for DP in Table 3 and Fig 3A–3D. SIG exhibited a greater increase (p<0.05) in absolute values and a trend (p<0.07) towards larger increase in body-mass normalized VO_{2max} in DIA when compared to CG (9% and 7% increase in SIG versus 2% and 2% in CG). No significant between-group differences for absolute or body-mass normalized VO_{2peak} in DP, or for any of the other physiological variables in DIA or the DP were found. Within the groups, peak ventilation in DIA increased by 6% from pre- to post-test in SIG, whereas in DP, 2 and 4% higher peak treadmill speeds and 10 and 6% higher VO_{2peak} were revealed in SIG and CG, respectively, and peak HR and peak BLa increased significantly from pre- to post-test in CG (all p<0.05). The CG increased their time to exhaustion on the maximal test in DP by 18% from pre-

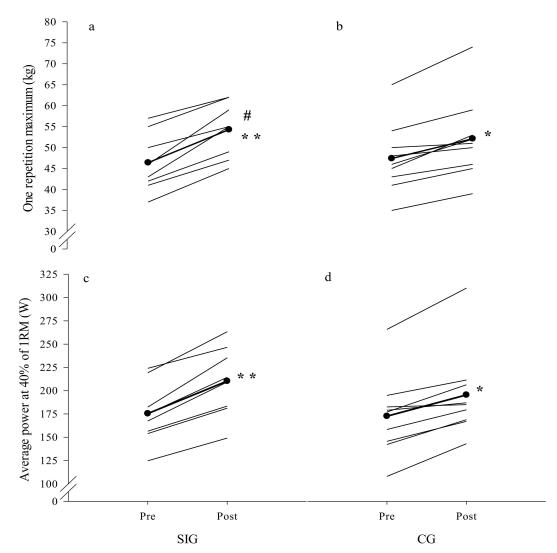


Fig 1. Individual data points for one repetition maximum before (a) and after the intervention period (b) and for average power at 40% of one repetition maximum before (c) and after the intervention period (d) for the upper-body sprint-interval training group (SIG) and the control group (CG). Mean values are represented by the thick line with black circles. Significant within-group changes: *p<0.05, **p<0.001; Significant different change from pre to post between groups: p^{0} =0.05.

doi:10.1371/journal.pone.0172706.g001

to post-test (p = 0.002). No significant within- or between-groups changes were observed from pre- to post-test in time to exhaustion on the maximal test in DIA.

Submaximal physiological and kinematical responses at pre- and post-tests conditions are displayed for DIA in Table 4 and for DP in Table 5. In DP, the changes from pre- to post-test significantly differed between groups in absolute VO₂, VE and RER (all p<0.05). This coincided with 6–7% increases in absolute VO₂ and VE in SIG and a decrease of 0.05 in RER in CG (all p<0.05). No other between-or within-groups differences were revealed.

Discussion

This study compared the effects of adding upper-body sprint-intervals or continuous double poling endurance training to the normal training on maximal upper-body strength and endurance roller ski capacity among female cross-country skiers. The main findings were that



Variables	SIG (n = 8)		CG (n = 9)		SIG vs. CG	
	Pre	Post	Pre	Post	Betwen-group effects	
	Mean±SD	Mean±SD	Mean±SD	Mean±SD	F-value	Sig.
Time to exhaustion (s)	240±21	246±29	218±57	228±47	$F_{(1,15)} = 0.04$	P = 0.85
VO₂ (ml⋅kg ⁻¹ ⋅min ⁻¹)	56.1±2.9	59.9±3.9*	53.8±4.7	54.8±4.4	$F_{(1,15)} = 4.0$	P = 0.07
VE (L⋅min ⁻¹)	127.8±15.2	135.8±12.7*	113.2±14.1	117.4±9.8	F _(1,15) = 0.9	P = 0.40
RER	1.16±0.04	1.14±0.08	1.11±0.06	1.09±0.04	F _(1,15) <0.01	P = 0.95
HR (bpm)	190.6±5.9	190.1±3.2	190.3±3.8	189.8±3.1	F _(1,15) <0.01	P = 0.98
RPE (6–20)	19.6±0.7	19.4±0.7	19.3±0.5	19.2±0.8	$F_{(1,15)} = 0.1$	P = 0.74
Bla (mmol·L ⁻¹)	10.88±1.97	10.78±1.64	9.41±2.26	10.31±2.94	$F_{(1,15)} = 1.5$	P = 0.24
CR (Hz)	0.92±0.08	0.91±0.04	0.92±0.05	0.93±0.05	$F_{(1,14)} = 0.7$	P = 0.43
CL (m)	3.35±0.28	3.51±0.16	3.25±0.28	3.32±0.18	$F_{(1,14)} = 0.7$	P = 0.41

Table 2. Maximal physiological and kinematical responses at pre-and post-tests conditions in diagonal stride (DIA) treadmill roller skiing (12% incline) for 17 highly trained female junior cross-country skiers.

SIG, sprint-interval training group; CON, control group; VO₂, oxygen uptake; VE, ventilation; RER, respiratory exchange ratio; HR, heart rate; RPE, rating of perceived exertion; BLa, blood lactate concentration; CR, cycle rate; CL, cycle length. Within-group differences *p<0.05.

doi:10.1371/journal.pone.0172706.t002

increased emphasis on sprint-intervals showed greater improvements in VO_{2max} in DIA and upper-body maximal strength than continuous endurance training. However, significant improvements in DP peak speed and VO_{2peak} , as well as in upper-body strength and power were found within both groups, although large individual variations in the adaptations were present.

Training during the study

The compliance of the scheduled training in the intervention period reached an acceptable level for inclusion in statistical analyses in both groups. In the intervention period, the overall training patterns mainly differed as planned throughout the intervention; SIG added the sprint-intervals, whereas CG trained more low- to moderate-intensity training as DP. However, we retrospectively found two additional differences between the groups; more speed training was performed in SIG, which could have supplemented the effects of the upper-body sprint-intervals on developing neuromuscular characteristics and strength/power characteristics. In addition, more submaximal strength training was performed by CG. This may be a limitation of our design. However, our retrospective training diary analyses assured that the only difference from the training performed 8 weeks prior to the intervention within SIG was the experimental training during the intervention. Correspondingly in CG, moderate-intensity training was the only training that increased in the intervention period. Although these findings strongly indicate that the differences in training between groups are valid for the current research questions, our study also highlights the difficulties of manipulating only one variable in a real-life context in elite athletes.

Our aim was to investigate the added effects of upper body sprint-intervals to traditional approaches of improving upper-body endurance capacity, and not the effect of added upperbody load *per se*. Thus, we included one weekly session of continuous low- to moderate-intensity DP in the CG. In the absence of a valid model to match the different training sessions for total training load, we pilot tested the different sessions on athletes with comparable levels as our test subjects. Much more time was spent on each added training sessions for CG (45–75 min of work vs. 3–4 min of total work per session within 15–20 min in SIG) and the athletes

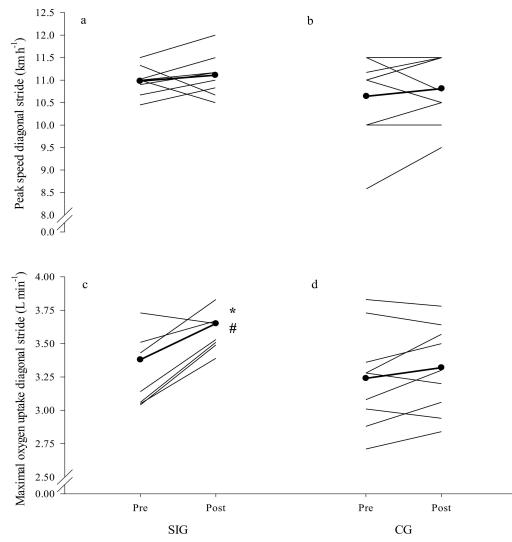


Fig 2. Individual data points for peak velocity in diagonal stride before (a) and after the intervention period (b) and for peak oxygen uptake in double poling before (c) and after the intervention period (d) for the upper-body sprint-interval training group (SIG) and the control group (CG). Mean values are represented by the thick line with black circles. Significant within-group changes: *p<0.05.

doi:10.1371/journal.pone.0172706.g002

felt that the continuous sessions at low- to moderate-intensity double poling were more demanding than the sprint-intervals. Therefore, we added 16 sprint-intervals and 8 continuous sessions. This added load was regarded feasible in both groups, and is comparable to previous investigations where aerobic high-intensity interval training has been compared to moderate continuous exercise [24, 25].

Upper-body strength and power

A main finding of this study was the larger increase in maximal upper-body strength in SIG compared to CG, and the coinciding trend for P_{40} . SIG improved strength and power by $\approx 18-20\%$ which was in accordance with the 15% strength gains observed following a 9-week maximal upper-body strength regime among female cross-country skiers [38]. Hence, the 30-s upper-body sprint-interval sessions with emphasis on maximal mobilization seem highly effective for both strength and power gains in this population of cross-country skiers.

PLOS ONE



Variables	SIG (n = 8)		CG (n = 9)		SIG vs. CG	
	Pre Mean±SD	Post Mean±SD	Pre Mean±SD	Post Mean±SD	Betwen-group effects	
					F-value	Sig.
Time to exhaustion (s)	341±69	368±70	286±95	337±86**	F _(1,15) = 1.0	P = 0.33
VO ₂ (ml·kg ⁻¹ ·min ⁻¹)	49.8±2.8	54.3±4.5*	48.1±4.9	50.8±4.1*	F _(1,15) = 1.5	P = 0.25
VE (L⋅min ⁻¹)	118.0±16.4	128.0±15.2	108.8±15.5	111.0±11.4	F _(1,15) = 1.6	P = 0.23
RER	1.11±0.05	1.09±0.08	1.09±0.03	1.07±0.04	$F_{(1,15)} = 0.1$	P = 0.78
HR (bpm)	189.4±4.5	191.5±4.0	189.4±4.4	192.3±2.8*	F _(1,15) = 0.2	P = 0.67
RPE (6–20)	18.5±1.2	18.8±1.3	18.7±0.9	18.6±0.7	$F_{(1,15)} = 0.5$	P = 0.51
Bla (mmol·L ⁻¹)	8.70±2.00	9.53±1.03	8.34±1.74	9.88±2.33*	$F_{(1,15)} = 0.6$	P = 0.46
CR (Hz)	1.05±0.15	1.11±0.12	1.16±0.11	1.19±0.15	$F_{(1,14)} = 0.3$	P = 0.59
CL (m)	4.82±0.60	4.61±0.65	4.05±0.48	4.19±0.81	$F_{(1,14)} = 2.4$	P = 0.15

Table 3. Maximal physiological and kinematical responses at pre-and post-tests conditions during double poling (DP) treadmill roller skiing (3% incline) for 17 highly trained junior female cross-country skiers.

SIG, sprint-interval training group; CG, the control group; VO₂, oxygen uptake; VE, ventilation; RER, respiratory exchange ratio; HR, heart rate; RPE, rating of perceived exertion; BLa, blood lactate concentration; CR, cycle rate; CL, cycle length. Within-group differences

*p<0.05 **p<0.01.

doi:10.1371/journal.pone.0172706.t003

However, also CG revealed considerable strength gains as a result of greater emphasis on upper-body endurance training in the DP mode. This may be explained by improved coordination of neuromuscular capacities within the DP movement due to more training in this technique [39]. Overall, the responses found here may be explained by underdeveloped upperbody muscles of our female junior cross-country skiers, which thereby provided a large potential for further improvements independent of added stimuli.

Performance and peak aerobic capacity

Another main finding of this study was the 6% larger increase in DIA VO_{2max} for SIG compared to CG, indicating that upper-body sprint-intervals may be superior to continuous endurance exercise for improving VO_{2max}. However, this finding approached significance between groups only for absolute values of VO_{2max}, which can probably be explained by the non-significant increase in body mass in SIG (i.e., \approx 0.6 kg more than for CG from pre- to post-test). This is supported by a previous study, where Zinner et al. [22] showed a significant increase in VO_{2peak} after SIT training. However, our data contrasts a study done on welltrained individuals employing leg exercise where unchanged VO_{2max} values followed sprintinterval training [40]. Nevertheless, improvements in VO_{2max} by adding upper-body sprintintervals are supported by studies on recreational active participants, during two-leg cycling [24, 41–43]. While our participants were highly trained in their lower body, the large potential for further improvements of the upper body of skiers is previously shown in a study by Terzis et al. [18], where well-trained male cross-country skiers extensively increased their upper body training through greater emphasis on double poling during roller-skiing; the skiers who demonstrated the largest improvement in performance also exhibited the largest muscle adaptations. This potential may be particularly large in women as previous studies reveal that the performance gap compared to men is enhanced when the contribution from the upper-body increases [44, 45]. Taken together, the junior skiers in our study showed a large potential to improve their upper-body capacity. Sprint-interval training may, therefore, have enabled them to use their whole-body more effectively during DIA and thereby reach higher VO_{2max} values.

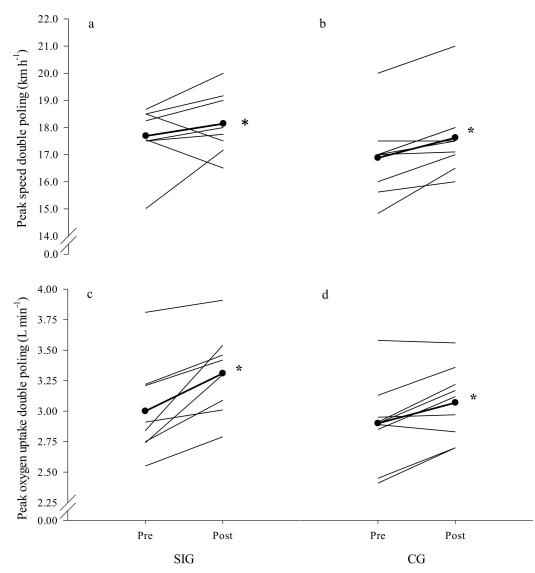


Fig 3. Individual data points for peak velocity in double poling before (a) and after the intervention period (b) and for maximal oxygen uptake in diagonal stride before (c) and after the intervention period (d) for the upper-body sprint-interval training group (SIG) and the control group (CG). Mean values are represented by the thick line with black circles. Significant within-group differences: *p<0.05; Significant different change from pre to post between groups: [#]p<0.05.

doi:10.1371/journal.pone.0172706.g003

However, the fact that changes in roller ski performances or DP VO_{2peak} did not differ between groups calls for an alternative explanation; for example that continuous endurance training may induce more peripheral adaptations in the upper-body musculature, while the higher intensity of sprint-intervals may induce more central adaptations associated with VO_{2max} increases [46].

The magnitude of improvements in DP roller ski performance (i.e., peak treadmill speed) and VO_{2peak} were similar as seen in DIA, and our two groups showed similar improvements on these parameters in DP. The only comparable study using upper-body sprint-intervals is done by Nilsson et al. [15] who showed positive effects on power output in a 6-min test on a DP ergometer after 6 weeks of training. However, in that study the effects of sprint-interval training did not differ from another group using longer intervals. Furthermore, Terzis et al.

PLOS ONE



Table 4. Submaximal physiological and kinematical responses at pre- and post-tests conditions in diagonal stride (DIA) treadmill roller skiing (12% incline) at standardized speed (7 km h^{-1}) for 17 highly trained junior female cross-country skiers.

Variables	SIG (n = 8)		CG (n = 9)		SIG vs. CG	
	Pre	Post	Pre Mean±SD	Post Mean±SD	Betwen-group effects	
	Mean±SD	Mean±SD			F-value	Sig.
VO ₂ (ml·kg ⁻¹ ·min ⁻¹)	44.6±2.2	44.4±2.1	42.2±1.5	42.3±1.3	${}^{b}F_{(1,15)} = 2.7$	P = 0.13
VO ₂ (L⋅min ⁻¹)	2.69±0.27	2.71±0.19	2.55±0.32	2.57±0.30	F _(1,15) = 0.01	P = 0.92
VE (L⋅min⁻¹)	77.9±15.0	73.3±10.5	69.4±11.1	67.4±8.8	F _(1,15) = 0.5	P = 0.49
RER	0.93±0.04	0.92±0.02	0.93±0.04	0.88±0.04*	$F_{(1,15)} = 2.1$	P = 0.17
HR (bpm)	165.4±16.3	172.6±7.9	174.3±9.1	175.8±5.1	F _(1,15) = 1.0	P = 0.34
RPE (6–20)	13.8±3.3	12.5±2.6	14.2±2.1	13.6±2.1	$F_{(1,15)} = 0.4$	P = 0.53
Bla (mmol·L ⁻¹)	3.35±2.11	2.89±1.18	3.39±2.10	2.36±0.84	^a Z = -0.58	P = 0.61
CR (Hz)	0.70±0.06	0.68±0.06	0.77±0.04	0.76±0.07	^a Z = -0.10	P = 0.96
CL (m)	2.79±0.26	2.87±0.25	2.54±0.13	2.56±0.24	^a Z<0.01	P = 1.00

SIG, sprint-interval training group; CG, control group; VO₂, oxygen uptake; VE, ventilation; RER, respiratory exchange ratio; HR, heart rate; RPE, rating of perceived exertion; BLa, blood lactate concentration; CR, cycle rate; CL, cycle length. Within-group differences

*p<0.05.

^aBased on Mann-Whitney U test (see the statistical section for details).

^b: Based on ANCOVA, with pretest score as a covariate variable, due to between group differences in pre-test. NA: Not available due to use of Mann-Whitney U test (see the statistical section for details).

doi:10.1371/journal.pone.0172706.t004

[18] showed that long duration, low-to-moderate intensity workouts using DP resulted in improved performance in a 10 km classical time-trial and induced large morphological and metabolic adaptations of the triceps brachii muscle. Altogether, these studies indicate that more upper-body training in general may be favorable in order to improve performance and aerobic capacity in DP.

Table 5. Submaximal physiological and kinematical responses at pre- and post-tests conditions during double poling (DP) treadmill roller skiing
(3% incline) at standardized speed (10 km h^{-1}) for 17 highly trained junior female cross-country skiers.

Variables	SIG (n = 8)		CG (n = 9)		SIG vs. CG	
	Pre	Post Mean±SD	Pre Mean±SD	Post Mean±SD	Betwen-group effects	
	Mean±SD				F-value	Sig.
VO ₂ (ml·kg ⁻¹ ·min ⁻¹)	29.3±2.3	30.7±2.2	30.5±3.0	30.0±2.2	F _(1,15) = 3.6	P = 0.08
VO₂ (L·min ⁻¹)	1.77±0.27	1.88±0.22*	1.84±0.24	1.82±0.20	$F_{(1,15)} = 5.2$	P = 0.04
VE (L⋅min⁻¹)	52.8±7.3	57.1±8.6*	56.0±7.3	53.0±7.0	F _(1,15) = 10.0	P = 0.01
RER	0.97±0.07	0.97±0.05	0.98±0.04	0.93±0.05*	$F_{(1,15)} = 5.6$	P = 0.03
HR (bpm)	165.4±16.3	172.6±7.9	174.3±9.1	175.8±5.1	F _(1,15) <0.01	P = 0.97
RPE (6–20)	11.0±2.9	10.5±3.2	12.3±2.0	12.0±2.1	^a Z = -0.75	P = 0.48
Bla (mmol·L ⁻¹)	2.69±1.02	2.98±1.47	2.92±1.00	2.79±0.74	F _(1,15) = 1.2	P = 0.30
CR (Hz)	0.70±0.12	0.71±0.12	0.74±0.07	0.73±0.08	^a Z = -0.53	P = 0.60
CL (m)	4.07±0.66	4.00±0.64	3.81±0.38	3.82±0.45	^a Z = -0.39	P = 0.74

SIG, sprint-interval training group; CG, control group; VO₂, oxygen uptake; VE, ventilation; RER, respiratory exchange ratio; HR, heart rate; RPE, rating of perceived exertion; BLa, blood lactate concentration; CR, cycle rate; CL, cycle length. Within-group differences

*p<0.05.

^a: Based on Mann-Whitney U test (see the statistical section for details). NA: Not available due to use of Mann-Whitney U test (see the statistical section for details).

doi:10.1371/journal.pone.0172706.t005

Submaximal oxygen cost and kinematics

Nilsson et al. [23] found a positive effect of upper-body sprint-intervals on work economy in a DP ergometer. However, in our study SIG actually increased the absolute oxygen cost of DP whereas the body mass normalized oxygen cost of submaximal roller skiing remained unchanged from pre-to post-testing for DP and DIA in both groups. The increased oxygen cost of DP was partly attributed to small but non-significant changes in body-mass from pre to post in SIG. However, a tendency towards worse DP economy was also present for the body mass normalized values. The reason for this contradiction with the previous study [15] is unknown and requires further elucidation.

We found unchanged kinematical responses for both groups and techniques, in which a reasonable explanation would be that a modification of established cycle characteristics does not occur by an 8-week training period. However, in DP we would have expected systematic improvements in kinematic patterns at peak speed since this was increased from pre- to posttest. The absence of this is explained by different strategies used by the skiers; some increased DP speed by increasing cycle rate and others by increased cycle length.

Limitations of the study

We standardized the training preceding the study and emphasized the initial physical fitness evaluation and laboratory familiarization. These procedures were employed to minimize learning effects from pre- to post-test. In addition, the initial evaluation of each subject was essential to assure two equal training groups since no randomization procedure was used. This latter aspect might be regarded a weakness of our design; however, one training regime at each of the schools was chosen to ensure that the same basic training pattern was followed during the entire intervention period.

Conclusions

This present study demonstrates that adding upper-body sprint-interval training is more effective than adding continuous endurance training for improving upper-body maximal strength and VO_{2max} in DIA. However, the considerable improvements in DP peak speed, VO_{2peak} and upper-body strength and power found within both groups indicate that female junior cross-country skiers have a large potential to further improve their upper-body capacities independent of the nature of the stimuli. Hence, depending on the aim of training, both upper-body sprint-intervals and endurance training may successfully be added to female cross-country skiers' training program.

Supporting information

S1 File. Supporting data. (XLSX)

Author Contributions

Conceptualization: KV AHK ØS BW GE TK. Formal analysis: KV AHK ØS BW. Funding acquisition: ØS. Investigation: KV AHK. Methodology: KV AHK ØS BW TK.

Project administration: ØS GE.

Supervision: ØS BW TK JB.

Validation: ØS GE JB.

Visualization: KV BW JB.

Writing – original draft: KV BW ØS.

Writing – review & editing: KV AHK ØS BW GE TK JB.

References

- Saltin B, Astrand PO. Maximal oxygen uptake in athletes. Journal of applied physiology. 1967; 23 (3):353–8. Epub 1967/09/01. PMID: 6047957
- Ingjer F. Maximal oxygen uptake as a predictor of performance ability in women and men elite crosscountry skiers. Scandinavian journal of medicine & science in sports. 1991; 1(1):25–30.
- 3. Holmberg HC, Rosdahl H, Svedenhag J. Lung function, arterial saturation and oxygen uptake in elite cross country skiers: influence of exercise mode. Scandinavian journal of medicine & science in sports. 2007; 17(4):437–44. Epub 2006/10/17.
- Losnegard T, Hallen J. Elite cross-country skiers do not reach their running VO2max during roller ski skating. The Journal of sports medicine and physical fitness. 2014; 54(4):389–93. PMID: 25034543
- Sandbakk O, Ettema G, Holmberg HC. The physiological and biomechanical contributions of poling to roller ski skating. European journal of applied physiology. 2013; 113(8):1979–87. doi: 10.1007/s00421-013-2629-4 PMID: 23543069
- Sandbakk O, Holmberg HC, Leirdal S, Ettema G. Metabolic rate and gross efficiency at high work rates in world class and national level sprint skiers. European journal of applied physiology. 2010; 109 (3):473–81. Epub 2010/02/13. doi: 10.1007/s00421-010-1372-3 PMID: 20151149
- Sandbakk O, Ettema G, Leirdal S, Jakobsen V, Holmberg HC. Analysis of a sprint ski race and associated laboratory determinants of world-class performance. European journal of applied physiology. 2011; 111(6):947–57. Epub 2010/11/17. PubMed Central PMCID: PMCPMC3092926. doi: 10.1007/s00421-010-1719-9 PMID: 21079989
- Sandbakk O, Hegge AM, Ettema G. The role of incline, performance level, and gender on the gross mechanical efficiency of roller ski skating. Frontiers in physiology. 2013; 4:293. PubMed Central PMCID: PMC3804929. doi: 10.3389/fphys.2013.00293 PMID: 24155722
- 9. Smith GA. Biomechanics of Cross Country Skiing. Handbook of Sports Medicine and Science: Cross Country Skiing: Blackwell Science Ltd; 2008. p. 32–61.
- Osteras S, Welde B, Danielsen J, Tillaar RV, Ettema G, Sandbakk O. The contribution of upper-body strength, body composition and maximal oxygen uptake to predict double poling power and overall performance in female cross-country skiers. Journal of strength and conditioning research / National Strength & Conditioning Association. 2016:
- Stoggl T, Lindinger S, Muller E. Reliability and validity of test concepts for the cross-country skiing sprint. Medicine and science in sports and exercise. 2006; 38(3):586–91. Epub 2006/03/17. doi: 10. 1249/01.mss.0000190789.46685.22 PMID: 16540849
- Stoggl T, Lindinger S, Muller E. Evaluation of an upper-body strength test for the cross-country skiing sprint. Medicine and science in sports and exercise. 2007; 39(7):1160–9. Epub 2007/06/29. doi: 10. 1249/mss.0b013e3180537201 PMID: 17596785
- Sandbakk O, Losnegard T, Skattebo O, Hegge AM, Tonnessen E, Kocbach J. Analysis of Classical Time-Trial Performance and Technique-Specific Physiological Determinants in Elite Female Cross-Country Skiers. Frontiers in physiology. 2016; 7:326. Epub 2016/08/19. PubMed Central PMCID: PMCPMC4971020. doi: 10.3389/fphys.2016.00326 PMID: 27536245
- Sandbakk O, Hegge AM, Losnegard T, Skattebo O, Tonnessen E, Holmberg HC. The Physiological Capacity of the World's Highest Ranked Female Cross-country Skiers. Medicine and science in sports and exercise. 2016; 48(6):1091–100. Epub 2016/01/08. doi: <u>10.1249/MSS.00000000000862</u> PMID: 26741124

- Pellegrini B, Zoppirolli C, Bortolan L, Holmberg HC, Zamparo P, Schena F. Biomechanical and energetic determinants of technique selection in classical cross-country skiing. Human movement science. 2013; 32(6):1415–29. doi: 10.1016/j.humov.2013.07.010 PMID: 24071549
- Danielsen J, Sandbakk O, Holmberg HC, Ettema G. Mechanical Energy and Propulsion in Ergometer Double Poling by Cross-country Skiers. Medicine and science in sports and exercise. 2015; 47 (12):2586–94. Epub 2015/06/26. doi: 10.1249/MSS.000000000000723 PMID: 26110695
- Sandbakk O, Ettema G, Holmberg HC. Gender differences in endurance performance by elite crosscountry skiers are influenced by the contribution from poling. Scandinavian journal of medicine & science in sports. 2014; 24(1):28–33. Epub 2012/05/25.
- Terzis G, Stattin B, Holmberg HC. Upper body training and the triceps brachii muscle of elite cross country skiers. Scandinavian journal of medicine & science in sports. 2006; 16(2):121–6. Epub 2006/03/15.
- Buchheit M, Laursen PB. High-intensity interval training, solutions to the programming puzzle: Part I: cardiopulmonary emphasis. Sports Med. 2013; 43(5):313–38. doi: <u>10.1007/s40279-013-0029-x</u> PMID: 23539308
- **20.** Buchheit M, Laursen PB. High-intensity interval training, solutions to the programming puzzle. Part II: anaerobic energy, neuromuscular load and practical applications. Sports Med. 2013; 43(10):927–54. doi: 10.1007/s40279-013-0066-5 PMID: 23832851
- Gist NH, Fedewa MV, Dishman RK, Cureton KJ. Sprint interval training effects on aerobic capacity: a systematic review and meta-analysis. Sports medicine (Auckland, NZ). 2014; 44(2):269–79. Epub 2013/10/17.
- 22. Zinner C, Morales-Alamo D, Ortenblad N, Larsen FJ, Schiffer TA, Willis SJ, et al. The Physiological Mechanisms of Performance Enhancement with Sprint Interval Training Differ between the Upper and Lower Extremities in Humans. Frontiers in physiology. 2016; 7:426. Epub 2016/10/18. PubMed Central PMCID: PMCPMC5043010. doi: 10.3389/fphys.2016.00426 PMID: 27746738
- 23. Nilsson JE, Holmberg HC, Tveit P, Hallen J. Effects of 20-s and 180-s double poling interval training in cross-country skiers. European journal of applied physiology. 2004; 92(1–2):121–7. Epub 2004/03/17. doi: 10.1007/s00421-004-1042-4 PMID: 15024663
- Burgomaster KA, Howarth KR, Phillips SM, Rakobowchuk M, Macdonald MJ, McGee SL, et al. Similar metabolic adaptations during exercise after low volume sprint interval and traditional endurance training in humans. The Journal of physiology. 2008; 586(1):151–60. Epub 2007/11/10. PubMed Central PMCID: PMCPMC2375551. doi: 10.1113/jphysiol.2007.142109 PMID: 17991697
- 25. Gibala MJ, Little JP, van Essen M, Wilkin GP, Burgomaster KA, Safdar A, et al. Short-term sprint interval versus traditional endurance training: similar initial adaptations in human skeletal muscle and exercise performance. The Journal of physiology. 2006; 575(Pt 3):901–11. Epub 2006/07/11. PubMed Central PMCID: PMCPMC1995688. doi: 10.1113/jphysiol.2006.112094 PMID: 16825308
- 26. Bannister E. Modeling elite athletic performance. Green HJ, McDougall J, Wenger H, editors. Champaign, IL: Human Kinetics; 1991.
- 27. Seiler KS, Kjerland GO. Quantifying training intensity distribution in elite endurance athletes: is there evidence for an "optimal" distribution? Scandinavian journal of medicine & science in sports. 2006; 16 (1):49–56. Epub 2006/01/25.
- Sylta O, Tonnessen E, Seiler S. Do elite endurance athletes report their training accurately? International journal of sports physiology and performance. 2014; 9(1):85–92. doi: 10.1123/ijspp.2013-0203 PMID: 23921186
- Hegge AM, Myhre K, Welde B, Holmberg HC, Sandbakk O. Are gender differences in upper-body power generated by elite cross-country skiers augmented by increasing the intensity of exercise? PloS one. 2015; 10(5):e0127509. PubMed Central PMCID: PMCPMC4441444. doi: 10.1371/journal.pone. 0127509 PMID: 26000713
- Kraemer WJ, Ratamess, N. A., Fry, A. C., & French, D. N. Strength Training: Development and Evaluation of Methodology. In P. J. Maud & C. Foster (Eds.). Physiological Assessment of Human Fitness, second edition. 2006;pp. 119–49.
- Sandbakk O, Hegge AM, Losnegard T, Skattebo O, Tonnessen E, Holmberg HC. The Physiological Capacity of the World's Highest Ranked Female Cross-country Skiers. Medicine and science in sports and exercise. 2016:
- Medbo JI, Mamen A, Holt Olsen O, Evertsen F. Examination of four different instruments for measuring blood lactate concentration. Scandinavian journal of clinical and laboratory investigation. 2000; 60 (5):367–80. Epub 2000/09/26. PMID: 11003256
- Borg GA. Psychophysical bases of perceived exertion. Medicine and science in sports and exercise. 1982; 14(5):377–81. PMID: 7154893

- **34.** Stoggl T, Holmberg HC. Double-poling biomechanics of elite cross-country skiers: flat versus uphill terrain. Medicine and science in sports and exercise. 2016;
- Vesterinen V, Mikkola J, Nummela A, Hynynen E, Hakkinen K. Fatigue in a simulated cross-country skiing sprint competition. Journal of sports sciences. 2009; 27(10):1069–77. Epub 2009/10/23. doi: 10. 1080/02640410903081860 PMID: 19847690
- Andersson E, Holmberg HC, Ortenblad N, Bjorklund G. Metabolic responses and pacing strategies during successive sprint skiing time trials. Medicine and science in sports and exercise. 2016;
- Holmberg HC, Lindinger S, Stoggl T, Eitzlmair E, Muller E. Biomechanical analysis of double poling in elite cross-country skiers. Medicine and science in sports and exercise. 2005; 37(5):807–18. Epub 2005/05/05. PMID: 15870635
- Hoff J, Helgerud J, Wisloff U. Maximal strength training improves work economy in trained female cross-country skiers. Medicine and science in sports and exercise. 1999; 31(6):870–7. Epub 1999/06/ 23. PMID: 10378915
- Stoggl T, Muller E, Ainegren M, Holmberg HC. General strength and kinetics: fundamental to sprinting faster in cross country skiing? Scandinavian journal of medicine & science in sports. 2011; 21(6):791– 803. Epub 2010/05/25.
- **40.** Iaia FM, Bangsbo J. Speed endurance training is a powerful stimulus for physiological adaptations and performance improvements of athletes. Scandinavian journal of medicine & science in sports. 2010; 20 Suppl 2:11–23. Epub 2010/09/25.
- Barnett C, Carey M, Proietto J, Cerin E, Febbraio MA, Jenkins D. Muscle metabolism during sprint exercise in man: influence of sprint training. Journal of science and medicine in sport. 2004; 7(3):314–22. Epub 2004/11/03. PMID: 15518296
- Hazell TJ, Macpherson RE, Gravelle BM, Lemon PW. 10 or 30-s sprint interval training bouts enhance both aerobic and anaerobic performance. European journal of applied physiology. 2010; 110(1):153– 60. Epub 2010/04/29. doi: 10.1007/s00421-010-1474-y PMID: 20424855
- **43.** Bayati M, Farzad B, Gharakhanlou R, Agha-Alinejad H. A practical model of low-volume high-intensity interval training induces performance and metabolic adaptations that resemble 'all-out' sprint interval training. Journal of sports science & medicine. 2011; 10(3):571–6. Epub 2011/01/01. PubMed Central PMCID: PMCPMC3737829.
- Hegge AM, Bucher E, Ettema G, Faude O, Holmberg HC, Sandbakk O. Gender differences in power production, energetic capacity and efficiency of elite crosscountry skiers during wholebody, upperbody, and arm poling. European journal of applied physiology. 2016; 116(2):291–300. doi: <u>10.1007/s00421-</u> 015-3281-y PMID: 26476546
- Sandbakk O, Hansen M, Ettema G, Ronnestad B. The effects of heavy upper-body strength training on ice sledge hockey sprint abilities in world class players. Human movement science. 2014; 38:251–61. doi: 10.1016/j.humov.2014.10.004 PMID: 25457423
- Trilk JL, Singhal A, Bigelman KA, Cureton KJ. Effect of sprint interval training on circulatory function during exercise in sedentary, overweight/obese women. European journal of applied physiology. 2011; 111 (8):1591–7. Epub 2010/12/31. doi: 10.1007/s00421-010-1777-z PMID: 21190036