| 1 | כ        |  |
|---|----------|--|
| 4 | <u>_</u> |  |
| 1 |          |  |

| 3      | Can we improve maternal care in sows? Maternal behavioural  |
|--------|---|
| 4      | traits important for piglet survival in loose-housed sow herds  |
| 5      |   |
| 6      |   |
| 7<br>8 | M. Ocepek <sup>*</sup> , E. M. Rosvold <sup>*§</sup> , I. Andersen-Ranberg <sup>†</sup> , and I. L. Andersen <sup>*</sup> |
| 9      | *Norwegian University of Life Sciences, Department of Animal and Aquacultural Sciences, PO                                |
| 10     | Box 5003, 1432 Ås, Norway   |
| 11     | <sup>§</sup> Nord University, PO Box 2501, 7729 Steinkjer, Norway   |
| 12     | †Topigs Norsvin, PO Box 504, 2304 Hamar, Norway   |
| 13     |   |
| 14     |   |
| 15     | <sup>1</sup> The authors wish to thank:   |
| 16     | This study was financed by the Norwegian Research Council, Animalia, Nortura and Topigs                                   |
| 17     | Norsvin. The authors wish to thanks farmers that participated in the field survey.  |
| 18     |   |
| 19     | Corresponding author: Marko Ocepek. e-mail: marko.ocepek@nmbu.no  |
| 20     |   |

## ABSTRACT

22

21

23

The primary objective of this survey was to investigate the relationship between qualitative 24 maternal behavioural scores (nest building activities, sow communication and sow carefulness), 25 piglet mortality and the number of weaned piglets on commercial farms with loose-housed 26 lactating (Norsvin Landrace × Yorkshire) sows. Secondly, the impact of these scores on 27 productivity compared to the physical condition of sows (movement disorders, body condition, 28 and shoulder lesions) was assessed. Data on maternal care behaviours and physical condition were 29 collected on 895 sows from 45 commercial farms. Farmers scored sows on their physical condition 30 (movement disorder: MD, body condition: BCS, shoulder lesions: SL) and qualitative maternal 31 care behaviours (nest building activities prior to farrowing: NBA; and sow communication: SC, 32 33 and carefulness: SCR after farrowing, while sows were standing, moving and just before lying down). There was a low positive correlation between NBA and SC (r = 0.102; P = 0.026) and 34 between NBA and SCR (r = 0.149; P = 0.010), but a high positive between SC and SCR (r =35 36 0.565; P < 0.001). Higher SC and SCR were associated with lower piglet mortality (P < 0.001, P =0.013, respectively), and a greater number of weaned piglets were associated with higher scores 37 for NBA (P = 0.009), SC (P < 0.001) and SCR (P = 0.009). Maternal care behaviour had a greater 38 39 impact on piglet mortality and the number of weaned piglets than sow physical condition (MD, BCS, SL). We tested 7 different models (combinations of behavioural scores) and compared their 40 relative predictive accuracies using Akaike information criteria (AIC). The model including SC 41 and SCR had the best predictive accuracy for piglet mortality/weaned piglets. There was between-42 sow variation in maternal care behaviours (SC and SCR) and both were unaffected by litter size. 43 Since these behaviours were also easy to score for the farmers, combining SC and SCR have the 44

| 45 | greatest potential to be tested in nucleus herds for calculation of genetic variation and heritability, |
|----|---|
| 46 | and should be taken into account into future breeding programmes for sows.                              |
| 47 |   |
| 48 | Keywords: nest building, piglet mortality, sow carefulness, sow communication, sow physical             |
| 49 | condition   |
|    |   |
| 50 |   |
| 51 |   |
| 52 | INTRODUCTION  |
|    |   |
| 53 |   |
| 54 |   |
| 55 | Although modern maternal sow breeding programmes have resulted in more piglets weaned                   |
| 56 | (Ocepek et al., 2017), piglet mortality is still a major welfare and economic issue as approximately    |
| 57 | 20% of born piglets are dead or eventually died before weaning (Ocepek et al., 2016a). Piglet           |
| 58 | survival until weaning depends on interacting factors such as the physical environment (Andersen        |
| 59 | et al., 2007), management routines (Andersen et al., 2007, Rosvold et al., 2016), piglet viability      |
| 60 | (Pedersen et al., 2011), and maternal behaviour (Andersen et al. 2005; Ocepek and Andersen,             |
| 61 | 2017). Promoting maternal care behaviours in sows kept loose during farrowing and lactation, can        |
| 62 | result in fewer piglet deaths, improve the welfare of pigs and, thus, contribute to more sustainable    |
| 63 | breeding.   |
| 64 |   |
| 65 | Despite attempts to promote maternal care traits (Grandinson et al., 2003; Lovendahl et al., 2005;      |
| 66 | Vangen et al., 2005), there are methodological challenges with measuring traits accurately.             |
| 67 | Recently, Ocepek and Andersen (2017) defined simple qualitative scorings of maternal care               |
| 68 | behaviours important for piglet survival (sow nest building, sow communication and carefulness).        |
|    |   |

To be useful under commercial conditions, these scores need to be simple and practical for farmersto be able to assess those traits on the farm.

| The primary objective of this survey was to investigate the relationship between qualitative   |  |  |  |  |  |
|--|--|--|--|--|--|
| maternal behavioural scores (nest building activities, sow communication and sow carefulness), |  |  |  |  |  |
| piglet mortality and the number of weaned piglets on commercial farms with loose-housed        |  |  |  |  |  |
| lactating (Norsvin Landrace $\times$ Yorkshire) sows. Secondly, the impact of these scores on  |  |  |  |  |  |
| productivity compared to the physical condition of sows (movement disorders, body condition,   |  |  |  |  |  |
| and shoulder lesions) was assessed.  |  |  |  |  |  |
|  |  |  |  |  |  |
|  |  |  |  |  |  |
| MATERIAL AND METHODS   |  |  |  |  |  |
|  |  |  |  |  |  |
|  |  |  |  |  |  |
| The present experiment was conducted in accordance with the laws and regulations controlling   |  |  |  |  |  |
| experiments and procedures on live animals in Norway and was approved by the Norwegian         |  |  |  |  |  |
| Animal Research Authority, following the Norwegian Regulation on Animal Experimentation Act    |  |  |  |  |  |
| of 1996.   |  |  |  |  |  |
|  |  |  |  |  |  |
|  |  |  |  |  |  |
| Farm selection and study design  |  |  |  |  |  |
|  |  |  |  |  |  |
|  |  |  |  |  |  |
|  |  |  |  |  |  |

Forty-five commercial pig farms were visited, meeting the following criteria: 1) had loose-housed 92 93 lactating Norsvin Landrace × Swedish Yorkshire sows; 2) were located within the three major pig production regions in Norway (East, n = 16; West, n = 12; and Middle, n = 17); 3) differed in size 94 (the numbers of litters born per year in each herd (Small = 30 - 110 litter per year (n = 14); 95 Medium = 110 - 200 (n = 18); Large = 200 - ... (n = 13); and 4) kept farm production records in 96 Ingris (The National Efficiency Control Database, administrated by Animalia (Norwegian Meat 97 and Poultry Research Centre) and Norsvin (Norwegian Pig Breeding Association)). To investigate 98 the importance of sow behavioural and physical characteristics, an on-farm registration form was 99 designed. The registration form, together with instructions (see below - 'On farm registration'), 100 101 were sent to the farmers approximately one month before the onset of the study, which was followed up by a phone call and farm visitation by one of the trained researchers (MO or EMR). 102 During the visit, additional information regarding environment and management routines on the 103 104 farm was collected. The completed registration forms with behavioural and physical scores for each sow from one batch on the farm was sent to us, whereas the following production records for 105 106 the same sows were collected from the Ingris database: parity number; number of live-born piglets; number of piglets that died after farrowing but before weaning; and number of weaned 107 piglets (defined as number of the sow's own live-born piglets plus the number of piglets fostered 108 on minus the number of piglets fostered off and minus the number of piglets that died after 109 farrowing but before weaning). 110

- 111
- 112
- 113 On farm registration

114

The on farm registration form included qualitative behavioural scores developed by Ocepek andAndersen (2017), and physical scores as tested in Ocepek et al. (2016a).

118

119

Sow - physical scores. Sow physical condition scores (movement disorder (MD), body condition 120 (BCS), shoulder lesions (SL)) were assessed while moving the sows from the gestation unit to the 121 farrowing unit. MD were scored using a scale from 1 to 3 (1: normal, without visible movement 122 problems; 2: marked movement disorders, walks slowly or limps in a stiff way; 3: severe 123 movement problems, can hardly get up from a lying position or walk; Ocepek et al., 2016a). BCS 124 125 was assessed using a grading scale from 1 to 5 and half points were used (Fig. 1). Presence of SL was assessed using a five-category scale. Score 0 was used when the shoulder region was intact, 126 with healthy skin and without reddening or swelling. If SL were determined, scores from 1 to 4 127 were used (Fig. 2). 128

129

130

*Sow - behavioural scores.* Nest building score (NBA) was assessed after sows began to display 131 preparation signs of farrowing (restless behaviour, nesting behaviour, and/or teats ejecting milk at 132 hand milking) during morning or afternoon feeding within the last 24 hours before expected 133 parturition. The NBA score included rooting (nosing in the nest building material on the floor), 134 pawing (leg in the nest building material on the floor), carrying nest building material, and 135 chewing nest building material while the sow was active (standing or moving around) using a 136 scale from 1 to 3 as presented in table 1. Sow communication (SC, sniffing, grunting, and 137 nudging) and sow carefulness (CSR) was assessed immediately after morning or afternoon feeding 138 on day one or two postpartum while sows changed position, moved around and at the moment the 139

sow was about to lie down. Both scores, SC and SCR, were assessed with a scale from 1 to 4 aspresented in table 1.

142

143

144 Housing and management routines

145

146

*Housing.* According to the Norwegian animal welfare regulations, gestation stalls and farrowing 147 crates are banned (www.lovdata.no). During pregnancy, all sows must be kept in group-housing 148 systems from four weeks after service. From day three before expected parturition, sows shall have 149 access to nest building material. During farrowing and lactation, sows must be kept loose in a 150 farrowing pen larger than 6.0 m<sup>2</sup> with a width of more than 1.8 m, allowing the sow to turn around. 151 Plenty of the litter should be on the pen floor. Furthermore, the farrowing pen must be designed in 152 a way that provides sufficient space for the sows during farrowing (and for farrowing assistant if 153 154 needed) and a separate microclimate for the piglets that is inaccessible to the sow. Exceptions regarding confinement can be made for restless or aggressive sows but only for one week (from 155 parturition until seventh day afterwards) in crates longer than 2.0 m with a width of 0.7 to 0.8 m, 156 157 depending on the sow's size.

158

The mean size of the farrowing pens in the 45 farms was  $7.5 \pm 0.1 \text{ m}^2$  (range 6.0 - 10.5 m<sup>2</sup>), with a mean width of  $2.3 \pm 0.0$  (range 1.9 - 3.4) and none of the sows were crated at any time. Each sow was on average provisioned with  $2.2 \pm 0.32 \text{ kg}$  (range 0.1 - 10 kg) of nest building material.

162

| 164 | Management routines. The farms can be divided into four management groups (farms without           |
|-----|--|
| 165 | routines, farms conducting more than two contacts per day with the sows (defined as touching,      |
| 166 | talking to and/or being present near the sow in the farrowing pen), farms performing three         |
| 167 | management routines at farrowing (defined as farmer presence at $80 - 100$ % of farrowing's,       |
| 168 | drying and massaging newborn piglets, and practicing split suckling) and farms conducting both,    |
| 169 | contact with the sows and all management routines (Rosvold et al., 2016). All groups were          |
| 170 | included in the present study. Out of 45 farms, 10 farms did not perform any of the four           |
| 171 | management routines, 11 farms had contact with sows more than 2 times per day, 11 farms            |
| 172 | performed the three mentioned routines at farrowing, and 13 farms combined contact and the         |
| 173 | routines.  |
| 174 |  |
| 175 |  |
| 176 | Collected data   |
| 177 |  |
| 178 |  |
| 179 | The data contained information on 895 sows out of which 20 sows without BCS, 17 without MD,        |
| 180 | 18 without SL, 15 without NBA, 3 without SC.   |
| 181 |  |
| 182 | To facilitate subsequent calculations, BCS scores were transformed into values from 1 to 3; thin   |
| 183 | (1.0-2.5), normal (3.0-3.5), fat (4.0-5.0). Around 13% percent of the sows were thin, 63 % of the  |
| 184 | sows were categorised as normal and 24 % of the sows were classified as fat. Approximatively,      |
| 185 | 93% of the sows had no signs of movement disorders, 6% were slower (limping, score 2), and less    |
| 186 | than 1% had severe movement problems (score 3). Furthermore, around 93% of the sows had            |
| 187 | healthy skin without SL, more than 6% were classified with initial shoulder injuries and less than |
| 188 | 1% with moderate skin lesions (score 2) as well as serious shoulder lesions (score 3). As there    |
|     |  |

| 189 | were very few higher scores for MD and SL, both traits were categorized into two classes (sows       |  |  |  |  |  |
|-----|--|--|--|--|--|--|
| 190 | without MD and/or SL = class 1; sow with MD and/or SL = class 2).                                    |  |  |  |  |  |
| 191 |  |  |  |  |  |  |
| 192 |  |  |  |  |  |  |
| 193 | Statistical analysis   |  |  |  |  |  |
| 194 |  |  |  |  |  |  |
| 195 |  |  |  |  |  |  |
| 196 | Descriptive statistics were presented as arithmetic mean and SE. Statistical analyses were           |  |  |  |  |  |
| 197 | performed using SAS 9.4 statistical software program (SAS Institute. Inc., Cary, NC).                |  |  |  |  |  |
| 198 |  |  |  |  |  |  |
| 199 | The effects of physical condition (MD, BCS, SL) as fixed effects (class variables) on behavioural    |  |  |  |  |  |
| 200 | scores (NBA, SC, SCR) were analysed using the GLIMMIX procedure (Multinomial distribution).          |  |  |  |  |  |
| 201 | Parity and litter size were included as continuous variables. Farm was specified as a random effect. |  |  |  |  |  |
| 202 |  |  |  |  |  |  |
| 203 | Polychoric correlation coefficients were used when testing the relationships between sow             |  |  |  |  |  |
| 204 | behavioural scores (NBA, SC, SCR).   |  |  |  |  |  |
| 205 |  |  |  |  |  |  |
| 206 | The effect of behavioural (NBA, SC, SCR) and physical (MD, BCS, SL) scores as fixed class            |  |  |  |  |  |
| 207 | variables on piglet mortality and the number of weaned piglets were analysed using a mixed model     |  |  |  |  |  |
| 208 | (Proc Mixed). Farm (class variable) and parity and litter size (continuous variables) were included  |  |  |  |  |  |
| 209 | in the model. Sow nested within the farm was specified as a random effect.                           |  |  |  |  |  |
| 210 |  |  |  |  |  |  |
| 211 | To find the best combination of behavioural scores (7 combinations of defined scores), the model     |  |  |  |  |  |
| 212 | with the best relative predictive accuracy for piglet mortality/weaned piglets was determined using  |  |  |  |  |  |

| 213 | the Akaike information criterion (AIC). The AIC values were transformed to Akaike weights to              |
|-----|---|
| 214 | provide the relative probability of each model having the best predictive accuracy.                       |
| 215 |   |
| 216 |   |
| 217 | RESULTS   |
| 218 |   |
| 219 |   |
| 220 | Descriptive data  |
| 221 |   |
| 222 |   |
| 223 | The mean number of sows per farm in a farrowing batch was $20.0 \pm 0.9$ (range 10 - 31), and sow         |
| 224 | parity ranged from 1 to 9, with 33.9 % of the sows in first, 23.3 % in second, 18.7 % in third, 12.5      |
| 225 | % in fourth, 7.1 % in fifth, 2.3 in sixth, 1.6 % in seventh, 0.3 % in eight, and 0.3 % in ninth parity.   |
| 226 | The mean number of piglets at birth was $14.1 \pm 0.1$ (range 3 - 23) and at weaning $11.6 \pm 0.1$ (Fig. |
| 227 | 3a), whereas the overall mean postnatal mortality was $16.3 \pm 0.5\%$ (Fig 3b).                          |
| 228 |   |
| 229 |   |
| 230 | Sow behaviour   |
| 231 |   |
| 232 |   |
|     |   |

*Nest building behaviour score (NBA)*. During the last 24 hours before parturition, 22.8 % of the
sows showed no nest building activities (score 1), whereas 28.0 % of the sows spent the majority
of their time on NBA (score 3; Fig. 4a). There was no significant effect of parity, nor litter size on
NBA (Table 2). Sows with MD had a lower NBA than sows without (Table 2; Fig. 5a). Sows with
normal BCS had higher NBA compared to thin or fat sows (Table 2; Fig. 6). NBA was unaffected
by SL (Table 2).

239

240

241 Sow communication score (SC). While 34.9 % of the sows communicated every time they changed position or moved around (score 4), 17.0 % of the sows communicated less than 50% of 242 the time they changed position or moved around (score 2; Fig. 4b). There was a negative 243 relationship between parity and SC (Table 2; Fig. 7a). SC was not significantly affected by litter 244 size (Table 2). Sows with MD had lower SC than sows without (Table 2; Fig. 5b). SC was not 245 significant effect by BCS nor SL (Table 2). 246 247 248 249 Sow carefulness score (SCR). More than half of the sows (50.1 %) were classified as attentive, careful and protective in more than 50% of the events when they changed position or moved 250 around (score 3), while 30.3 % of the sows were categorized as attentive, careful and protective 251 every time they changed position or moved around (score 4; Fig. 4c). There was a negative 252 relationship between parity and SCR (Table 2; Fig. 7b). SCR was not significantly affected by 253 litter size (Table 2). Sows with MD had lower SCR than sows without (Table 2; Fig. 5c). SCR was 254 not significantly affected by BCS nor SL (Table 2). 255

| 258 | Interrelationship between behavioural scores. There was a low positive correlation between NBA             |
|-----|--|
| 259 | and SC ( $r = 0.102$ ; $P = 0.026$ ) and SCR ( $r = 0.149$ ; $P = 0.010$ ) and a high positive correlation |
| 260 | between SC and SCR ( $r = 0.565$ ; P < 0.001).   |
| 261 |  |
| 262 |  |
| 263 | Production parameters  |
| 264 |  |
| 265 |  |
| 266 | Postnatal mortality. There was no significant effect of NBA on postnatal mortality (Table 3).              |
| 267 | Sows with higher SC had lower postnatal mortality (Table 3; Fig. 8a). The higher the SCR, the              |
| 268 | lower the postnatal mortality (Table 3; Fig. 8b). There was no significant effect of parity on             |
| 269 | postnatal mortality (Table 3). Mortality significantly increases in larger litters (Table 3; Fig. 9).      |
| 270 | Postnatal mortality was not significantly affected by sow physical condition (MD, BCS, and SL,             |
| 271 | Table 3). There was significant difference in postnatal mortality between farms (Table 3).                 |
| 272 |  |
| 273 |  |
| 274 | Number of weaned piglets. A high degree of NBA (Table 3; Fig. 10a), SC (Table 3; Fig. 10b) and             |
| 275 | SCR (Table 3; Fig. 10c) was associated with more piglets weaned. There was no significant effect           |
| 276 | of parity on number of weaned piglets (Table 3). More piglets were weaned in larger litters (Table         |
| 277 | 3; Fig. 11). Number of weaned piglets was not significantly affected by MD, BCS, and SL (Table             |
| 278 | 3). There was a significant difference between farms in number of weaned piglets (Table 3).                |
| 279 |  |
|     |  |

| 281 | Predictive accuracy of behavioural scores for production parameters. Out of the 7 models (all       |  |  |  |  |  |  |
|-----|---|--|--|--|--|--|--|
| 282 | combinations of defined scores), we found that model 6 including SC and SCR had the best            |  |  |  |  |  |  |
| 283 | predictive accuracy (lowest AIC values and highest AIC weights) for piglet mortality/weaned         |  |  |  |  |  |  |
| 284 | piglets (Table 4).  |  |  |  |  |  |  |
| 285 |   |  |  |  |  |  |  |
| 286 |   |  |  |  |  |  |  |
|     | DICCUCCION  |  |  |  |  |  |  |
| 287 | DISCUSSION  |  |  |  |  |  |  |
| 288 |   |  |  |  |  |  |  |
| 289 |   |  |  |  |  |  |  |
| 290 | In accordance with recent experimental study that documented a clear relationship between           |  |  |  |  |  |  |
| 291 | maternal behavioural scores and piglets survival (Ocepek and Andersen, 2017), we succeed in         |  |  |  |  |  |  |
| 292 | finding similar results on 45 commercial farms with 895 LY sows. While an increased nest            |  |  |  |  |  |  |
| 293 | building activity (NBA) resulted in an increased number of weaned piglets, sow communication        |  |  |  |  |  |  |
| 294 | (SC) and carefulness (SCR) had the strongest effects on both mortality and the number of weaned     |  |  |  |  |  |  |
| 295 | piglets in loose-housed sows. In fact, the maternal behavioural scores had a stronger impact on     |  |  |  |  |  |  |
| 296 | piglet survival per se than physical traits such as movement disorders (MD), body condition score   |  |  |  |  |  |  |
| 297 | (BCS) and lesion score (SL). However, these physical traits along with parity, influenced the       |  |  |  |  |  |  |
| 298 | behavioural scores, indicating that the physical condition of the sow will affect maternal skills.  |  |  |  |  |  |  |
| 299 |   |  |  |  |  |  |  |
| 300 | Our results showed that farmers understood the qualitative scoring system just by verbal advice     |  |  |  |  |  |  |
| 301 | (without on-site pre-training) and that the behavioural scores were important predictors for piglet |  |  |  |  |  |  |
| 302 | survival. Using model selection, our results showed that a combination of SC and SCR had the        |  |  |  |  |  |  |

best predictive accuracy for determining levels of piglet mortality/weaned piglets. Thus, these
maternal care behaviours (SC and SCR) could be implemented in the breeding goal as a novel
approach to improve piglet survival and thus ensure future sustainable pig breeding.

Sows that communicated to large extent with their piglets and were careful with their own 307 movements when piglets were in close proximity (i.e. high scores for SC and SCR), had 308 309 substantially lower postnatal mortality and weaned more piglets. In Ocepek and Andersen (2017), sows with higher SC and SCR were capable of weaning more piglets mainly due to fewer deaths 310 311 from maternal crushing. Additionally, higher SC was associated with a lower proportion of starved 312 piglets. Starvation and crushing constitutes more than 60% of all piglet deaths in loose-hosed sows (Andersen et al., 2006; Vasdal et al., 2011; Ocepek et al., 2016b). Our study suggests that there 313 could be a great potential in selecting for maternal care directly. Sows with SC score 4 (highest) as 314 opposed to 1 (lowest) had almost 37% lower mortality and 15% more piglets weaned, while the 315 respective values for SCR were 15% and 8%. The trend of improving survival continued between 316 317 scores 4 and 2: sows with SC scores 4 compared to 2 had 35% lower mortality and 8% more weaned piglets, whereas the respective values for SCR were 41% and 12%. 318

319

Another important finding was that SC and SCR scores were highly correlated, replicating results in Ocepek and Andersen (2017). It appears that SC and SCR both represent good measures or indicators of maternal care behaviour during the first few days after parturition when piglet losses are most likely to occur. As sows establish contact with their piglets, through olfactory (sniffing), auditory (grunting) and tactile (nudging) communicative cues, they can locate the piglets' position. From an evolutionary point of view, this mechanism aids sows to keep the piglets in close proximity, protecting them from danger. Awareness of the piglets' presence helps the sow to

become careful, attentive and protective around the piglets (without trampling on them or lie on 327 328 them). Thus, stimulating sow motivation to care for her young is crucial for ensuring the future welfare and sustainability of pig production. This can be brought about through selecting for these 329 particular maternal traits and by stimulating the sow to become more attentive through 330 environmental factors (i.e. nest building material, good handling to prevent fear etc.). The simple 331 scoring, the large individual variation and stability of the traits irrespective of litter size and breed 332 333 (e.g. three different breeds show similar results: Ocepek and Andersen, 2017) make them particularly suited for selection. 334

335

Maternal care scores (SC and SCR) also decreased with parity. Thus, sows in earlier reproductive life appear to show better maternal care behaviour. This is not surprising, because breeding goals have emphasised greater maternal investment earlier in life (Canario et al., 2009; Ocepek et al., 2016a). A high maternal investment early in life has a substantial future cost in that it reduces the residual reproductive value of the sow, compromising longevity. We would like to pinpoint the importance of selection during the sows' reproductive live, rather than focus on the first two litters.

Furthermore, sows at farrowing might respond to suboptimal physical conditions of the sow by reducing maternal care. Here, we showed that if sows had problems with moving, they had lower scores for maternal care (i.e. SC and SCR) than sows without movement problems. It is, therefore, crucial to have healthy sows while promoting maternal care behaviours.

347

Even though sows have the internal motivation to prepare a proper nest for newborn piglets, this is mediated by their physical condition. We found that MD and BCS, two physical conditions,

350 influenced NBA. Sows with movement disorders or sows that are classified as thin or fat invest

less time in NBA. Suboptimal MD or BCS causes difficulties for sows to lie down and stand up, as
well as to move around (Bonde et al., 2004). This result highlights the necessity of making sure
that the sow is healthy and in good physical condition before farrowing to ensure so that maternal
behaviour can proceed as optimal as possible.

355

Piglet survival was partly affected by NBA. Higher NBA was associated with more piglets 356 weaned, although this higher NBA was not clearly related to lower mortality. In Ocepek and 357 Andersen (2017), sows that engaged in more NBA also weaned more piglets as fewer piglets died 358 from maternal crushing. However, in their study, sows had ad libitum access to nest building 359 material prior to parturition, while in our study access varied from 0.1 to 10.0kg. The performance 360 of NBA is related to environmental factors (i.e. provision of nest building material). If amount of 361 relevant external stimuli is insufficient or the timing before farrowing is wrong nest building 362 activity may fail to make the sow relaxed and become attentive towards her young (e.g. Wischner 363 364 et al., 2009). Although, there was between-sow variation in NBA scores and NBA was positively correlated with the other two behavioural scores as well as unaffected by parity and litter size, 365 NBA had a minor effects on piglet survival under commercial conditions. On farms we cannot be 366 sure that sufficient amount of nest building material is provided at the right time. 367

368

Finally, we identified impact of maternal care behaviours on productivity compared to physical conditions of the sows. Our results showed that maternal care behaviours are more direct predictors of piglet survival than the physical condition of the sow. However, suboptimal physical conditions at farrowing can reduce maternal care, indicating that physical condition is likely related to productivity through its effect of the expression of maternal care. Thus, improving sows

| 374 | physical condition at farrowing promotes maternal care behaviours important for determining              |
|-----|--|
| 375 | piglet survival.   |
| 376 |  |
| 377 |  |
| 378 | CONCLUSSION  |
| 379 |  |
| 380 |  |
| 381 | This study investigated the relationships between qualitative scores of maternal care behaviours         |
| 382 | (NBA, SC, SCR), sow physical condition variables (MD, BCS, SL) and piglet survival under                 |
| 383 | commercial conditions. We found that farmers were able to implement the qualitative scoring              |
| 384 | system, and that maternal care behaviours were more predictive of piglet survival (low piglet            |
| 385 | morality and more weaned piglets) than physical condition of the sow. In particular, our results         |
| 386 | showed that a combination of SC and SCR had the best predictive accuracy for piglet                      |
| 387 | mortality/weaned piglets. The large individual variation in SC and SCR, the fact that they were not      |
| 388 | affected by litter size, and easy to record for the farmer, indicates that they are suitable behavioural |
| 389 | parameters for testing in nucleus herds to be implemented in the future breeding programme.              |
| 390 |  |
| 391 |  |
| 392 | LITERATURE CITED   |
| 393 |  |
| 394 |  |

| 395 | Andersen, I. L., G. M. Tajet, I. A. Haukvik, S. Kongsrud, and K. E. Bøe. 2007. Relationship         |
|-----|---|
| 396 | between postnatal piglet mortality, environmental factors and management around farrowing in        |
| 397 | herds with loose-housed, lactating sows. Acta Agric. Scand. Sect. A 57:38-45.                       |
| 398 | doi:10.1080/09064700601159626.  |
| 399 | Andersen, I. L., S. Berg, and K. E. Bøe. 2005. Crushing of piglets by the mother sow (Sus scrofa) - |
| 400 | purely accidental or a poor mother? Appl. Anim. Behav. Sci. 93:229-243.                             |
| 401 | doi:10.1016/j.applanim.2004.11.015.   |
| 402 | Andersen, I. L., S. Berg, K. E. Bøe, and S. Edwards. 2006. Positive handling in late pregnancy and  |
| 403 | the consequences for maternal behaviour and production in sows. Appl. Anim. Behav. Sci.             |
| 404 | 99:64-76. doi:10.1016/j.applanim.2005.09.007.   |
| 405 | Animalia annual report. 2014. Postboks 396 Økern, Oslo, Norway. The shoulder lesions report         |
| 406 | from the pig health services at Animalia. 2014.   |
| 407 | Bonde, M., T. Rousing, J. H. Badsberg, and J. T. Sørensen. 2004. Associations between lying-        |
| 408 | down behaviour problems and body condition, limb disorders and skin lesions of lactating            |
| 409 | sows housed in farrowing crates in commercial sow herds. Livest. Prod. Sci. 87:179-187.             |
| 410 | doi:10.1016/j.livprodsci.2003.08.005.   |

411 Canario, L., Y. Billon, P. Mormède, D. Poirel, and C. Moigneau. 2009. Temperament, adaptation

and maternal abilities of Meishan and Large White sows kept in a loose-housing system during

413 lactation. In: Book of abstracts from 60th annual meeting of European association of animal

414 production, Barcelona, Spain, pp. 282.

415 Grandinson, K., L. Rydhmer, E. Strandberg, and K. Thodberg. 2003. Genetic analysis of on-farm

416 tests of maternal behaviour in sows. Livest. Prod. Sci. 83:141-151. doi:10.1016/S0301-

417 6226(03)00095-2.

- 418 Lovendahl, P., L.H. Damgard, B. L. Nielsen, K. Thodberg, G. Su, and L. Rydhmer. 2005.
- 419 Aggressive behaviour of sows at mixing and maternal behaviour are heritable and genetically
- 420 correlated traits. Livest. Prod. Sci. 93:73–85. doi:10.1016/j.livprodsci.2004.11.008.
- 421 Ocepek, M., and I. L. Andersen. 2017. What makes a good mother? Maternal behavioural traits
- 422 important for piglet survival. Appl. Anim. Behav. Sci. in press.
- 423 doi:10.1016/j.applanim.2017.03.010.
- 424 Ocepek, M., I. Andersen-Ranberg, S. A. Edwards, B. Fredriksen, T. Framstad, I. L. Andersen.
- 425 2016a. Can a super sow be a robust sow? Consequences of litter investment in purebred and
- 426 crossbred sows of different parities. J. Anim. Sci. 94:3550–3560. doi:10.2527/jas2016-0386.
- 427 Ocepek, M., I. Andersen-Ranberg, S. A. Edwards, and I. L. Andersen. 2016b. Udder
- characteristics of importance for teat use in purebred and crossbred pigs. J. Anim. Sci. 94:780788. doi:10.2527/jas.2015-9420.
- 430 Ocepek, M., R. C. Newberry, and I. L. Andersen. 2017. Trade-offs between litter size and
- 431 offspring fitness in domestic pigs subjected to different genetic selection pressures. Appl.
- 432 Anim. Behav. Sci. in press. doi:10.1016/j.applanim.2017.03.008.
- 433 Pedersen, L. J., P. Berg, G. Jørgensen, and I. L. Andersen. 2011. Neonatal piglets trait of
- 434 importance for survival in crates and indoor. J. Anim. Sci. 89:1207-1218.
- doi:10.2527/jas.2010-3248.
- 436 Rosvold E. M., C. Kielland, M. Ocepek, T. Framstad, B. Fredriksen, I. Andersen-Ranberg, G.
- 437 Næss, and I. L. Andersen. 2017. Management routines influencing piglet survival in loose-
- 438 housed sow herds. Livest. Prod. Sci. 196:1-6. doi:10.1016/j.livsci.2016.12.001.
- 439 Vangen, O., B. Holm, A. Valros, M. S. Lund, and L. Rydhmer. 2005. Genetic variation in sows'
- 440 maternal behaviour, recorded under field conditions. Livest. Prod. Sci. 93:63-71.
- 441 doi:10.1016/j.livprodsci.2004.11.007.

| 442 | Vasdal, G., I. | Østensen, M. N | /Ielišová, B. Bo | zděchová, G. | Illmann, and | I. L. Andersen. 201 | .1. |
|-----|----------------|----------------|------------------|--------------|--------------|---------------------|-----|
|-----|----------------|----------------|------------------|--------------|--------------|---------------------|-----|

- 443 Management routines at the time of farrowing effects on teat success and postnatal piglet
- 444 mortality from loose housed sows. Livest. Sci. 163:225-231. doi:10.1016/j.livsci.2010.09.012.
- 445 Wischner D., N. Kemper, and J. Krieter. 2009. Nest-building behaviour in sows and consequences
- for pig husbandry. Livest. Prod. Sci. 124:1–8. doi:10.1016/j.livsci.2009.01.015.

Table 1. Scale definition of qualitative behavioural scores (reproduced by Ocepek and Andersen, 2017) 

## 

| Behavioral scores | Definition of scale values  |
|-------------------|---|
|                   | 1 - No nest building events observed  |
| NBA <sup>1</sup>  | 2 - Less than 50 % of the active time spent nest building   |
|                   | 3 - More than 50 % of the active time spent nest building   |
| SC <sup>2</sup>   | 1 - No events with communication, when the sow change position or move around   |
|                   | 2 - The sow communicates less than 50% of the event when she changes position or move around                          |
|                   | 3 - The sow communicates more than 50% of the event when she changes position or move around                          |
|                   | 4 - The sow communicates every event she changes position or move around  |
| SCR <sup>3</sup>  | 1 - No events when sow is observed showing attentive, careful and protective behaviours                               |
|                   | 2 - The sow is attentive, careful and protective less than 50% of the events when she changes position or move around |
|                   | 3 - The sow is attentive, careful and protective more than 50% of the events when she changes position or move around |
|                   | 4 - The sow is attentive, careful and protective every time she changes position or move around                       |

 $^{1}$ NBA = Nest building activities score  $^{2}$ SC = Sow communication score

 ${}^{3}SCR = Sow carefulness score$ 

## Table 2. Influence of fixed effects on qualitative behavioural scores

| Sow behavioural score | Parity   |         | Litter size |    | $MD^1$   |       | BCS <sup>2</sup> |       | $SL^3$   |    |
|-----------------------|----------|---------|-------------|----|----------|-------|------------------|-------|----------|----|
|                       | F 1, 805 | Р       | F 1, 805    | Р  | F 1, 805 | Р     | F 2, 805         | Р     | F 1, 805 | Р  |
| NBA <sup>4</sup>      | 0.2      | ns      | 0.0         | ns | 6.3      | 0.012 | 3.8              | 0.022 | 0.2      | ns |
| SC <sup>5</sup>       | 14.3     | < 0.001 | 0.6         | ns | 3.7      | 0.050 | 1.5              | ns    | 2.0      | ns |
| SCR <sup>6</sup>      | 15.7     | < 0.001 | 1.5         | ns | 7.7      | 0.006 | 0.0              | ns    | 0.3      | ns |

 $^{1}$ MD = Movement disorder score 

 $^{2}BCS = Body \text{ condition score}$ 

<sup>3</sup>SL = Shoulder lesions score <sup>4</sup>NBA = Nest building activities score <sup>5</sup>SC = Sow communication score 

<sup>6</sup>SCR = Sow carefulness score

|                  | Mortalit                  | y, %    | Weaned piglets, n |         |  |
|------------------|---------------------------|---------|-------------------|---------|--|
| Fixed effects    | F ()                      | Р       | F ()              | Р       |  |
| NBA <sup>1</sup> | 2.8 (1, 799)              | ns      | 6.8 (1, 799)      | 0.009   |  |
| $SC^2$           | 13.7 (1, 799)             | < 0.001 | 14.0 (1, 799)     | < 0.001 |  |
| SCR <sup>3</sup> | 6.2 (1, 799)              | 0.013   | 6.8 (1, 799)      | 0.009   |  |
| Parity           | 3.1 (1, 799)              | ns      | 3.3 (1, 799)      | ns      |  |
| Litter size      | 695.1 <sub>(1, 799)</sub> | < 0.001 | 42.1 (1, 799)     | < 0.001 |  |
| $MD^4$           | 0.1 (1, 799)              | ns      | 0.1 (1, 799)      | ns      |  |
| BCS <sup>5</sup> | 2.5 (2, 799)              | ns      | 0.7 (2, 799)      | ns      |  |
| $SL^6$           | 0.5 (1, 799)              | ns      | 0.5 (1, 799)      | ns      |  |
| Farm             | 2.9 (43, 799)             | < 0.001 | 2.7 (43, 799)     | < 0.001 |  |

 $^{1}$ NBA = Nest building activities score  $^{2}$ SC = Sow communication score  $^{3}$ SCR = Sow carefulness score

<sup>4</sup>MD = Movement disorder score <sup>5</sup>BCS = Body condition score

<sup>6</sup>SL = Shoulder lesions score

- Table 4. Predictive accuracy differences between different combination of behavioural scores for
- piglet mortality and survival traits

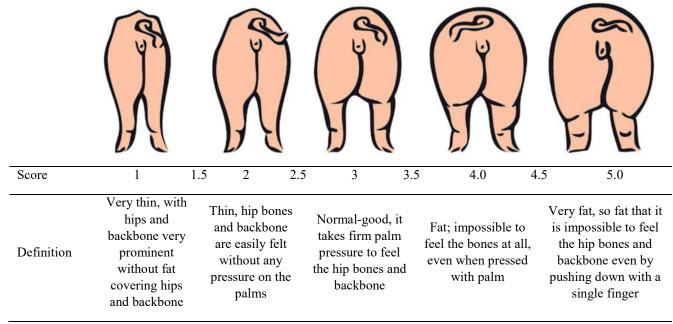
| Model | Postnatal mortality, % | $AIC^1$          | AIC weights <sup>2</sup> (%) |
|-------|------------------------|------------------|------------------------------|
| 1     | NBA <sup>3</sup>       | 3787.3           | 0.0                          |
| 2     | $SC^4$                 | 3735.5           | 0.0                          |
| 3     | SCR <sup>5</sup>       | 3738.5           | 0.0                          |
| 4     | NBA & SC               | 3735.9           | 0.0                          |
| 5     | NBA & SCR              | 3738.2           | 0.0                          |
| 6     | SC & SCR               | 3714.5           | 58.7                         |
| 7     | NBA, SC & SCR          | 3715.2           | 41.3                         |
| Model | Weaned piglets, n      | AIC <sup>1</sup> | AIC weights <sup>2</sup> (%) |
| 1     | NBA                    | 3896.4           | 0.3                          |
| 2     | SC                     | 3889.0           | 10.8                         |
| 3     | SCR                    | 3887.8           | 19.8                         |
| 4     | NBA & SC               | 3890.2           | 6.0                          |
| 5     | NBA & SCR              | 3889.0           | 10.9                         |
| 6     | SC & SCR               | 3886.7           | 34.3                         |
| 7     | NBA, SC & SCR          | 3888.0           | 17.9                         |

  ${}^{1}A\overline{IC} = Akaike information criterion (smaller value, better predictive accuracy)$ 

<sup>2</sup>AIC weights = Akaike weights (higher percentage, higher predictive accuracy) <sup>3</sup>NBA = Nest building activities score

 ${}^{4}SC = Sow$  communication score

<sup>5</sup>SCR = Sow carefulness score



483 Fig. 1: Body condition scores (Animalia, 2014)





Initial stage, mild lesions of the skin, including reddening or swelling or minor non-bleeding patches/wounds (diameter < 2cm)



Moderate skin lesions, the wound includes the entire skin thickness and causes bleeding; crusts are common (diameter 2-3 cm), and the amount of granulation tissue is very moderate

Score 3

Score 1

Score 2





Serious lesions, these lesions include subcutaneous tissue, but not bone; swelling around the wound and production of granulation tissue are common (diameter 3-5 cm)

Score 4

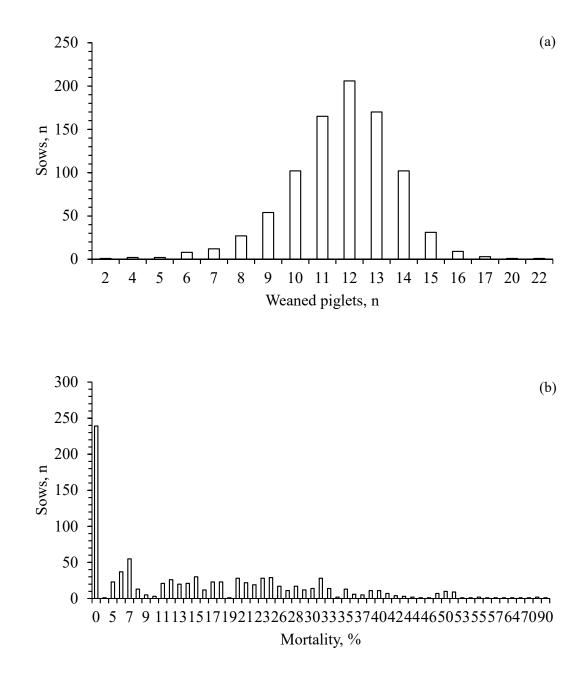




Very serious lesions, serious injury involving the scapula bone. The tissue around the lesion is thickened and often adherent to the underlying bone, granulation tissue is common. The wound has commonly a diameter of 5 cm or more

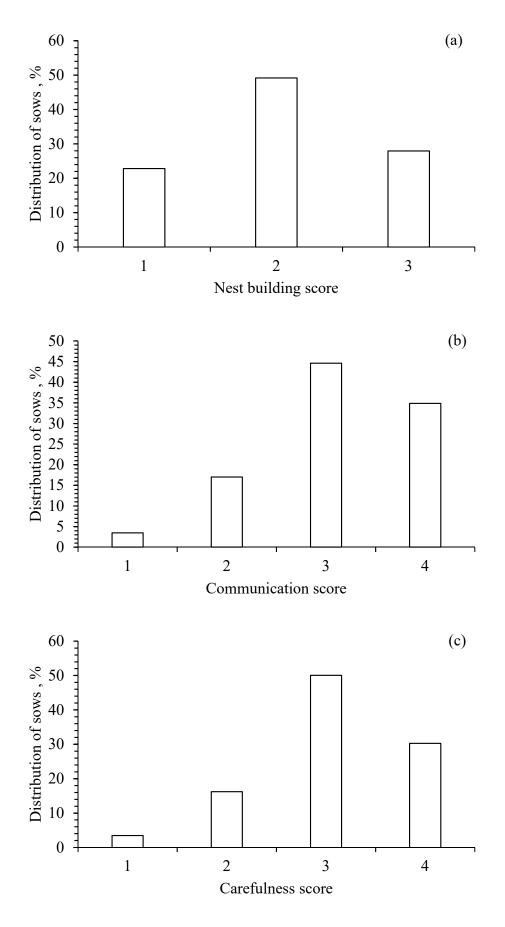
484

485 Fig. 2: Shoulder lesion scores (Animalia, 2014)

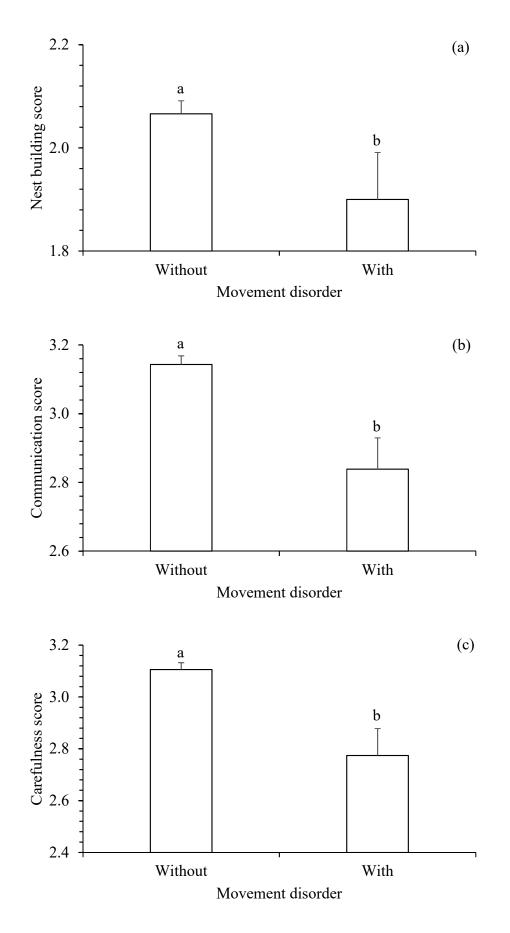




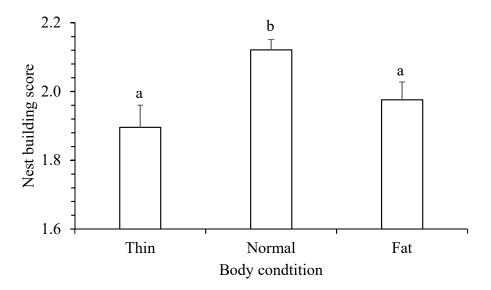
487 Fig. 3: Distributions of sows in relation to; (a) number of weaned piglets; (b) piglet mortality



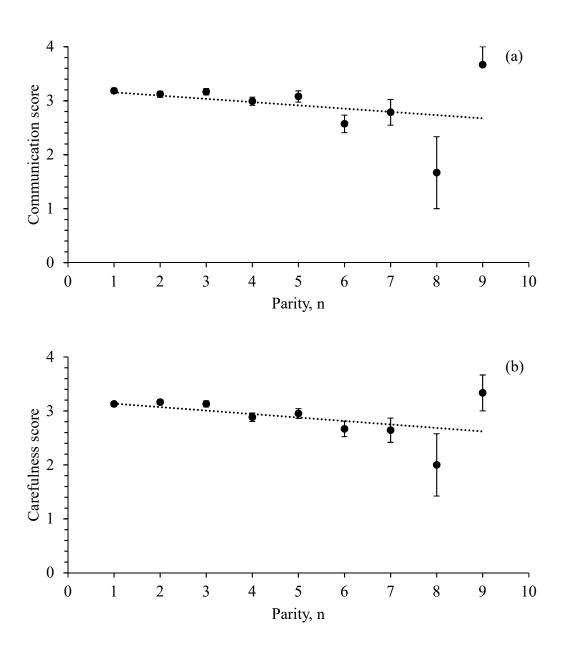
488 Fig. 4: Distributions of sows in relation to behavioural scores: (a) nest building; (b) sow
489 communication to piglets; (c) sow carefulness to piglets



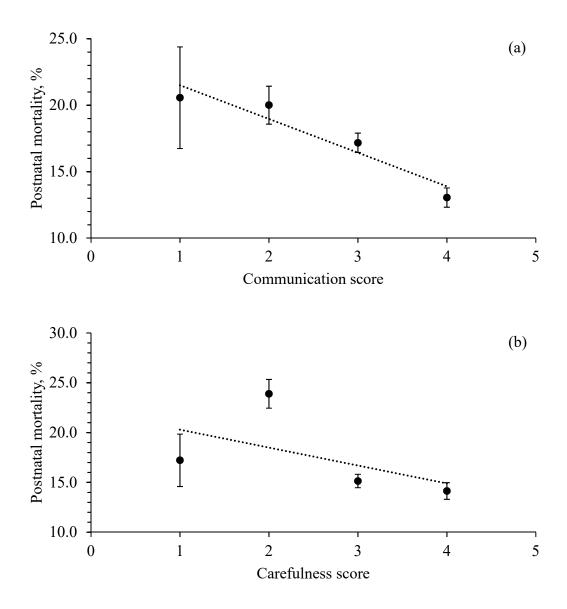
490 Fig. 5: Relation between movement disorder and behavioural scores: (a) nest building (F  $_{1,805} = 6.3$ ; P = 491 0.012); (b) sow communication to piglets (F  $_{1,805} = 3.7$ ; P = 0.050); (c) sow carefulness to piglets (F  $_{1,805} = 492$ 492 = 7.7; P = 0.006)



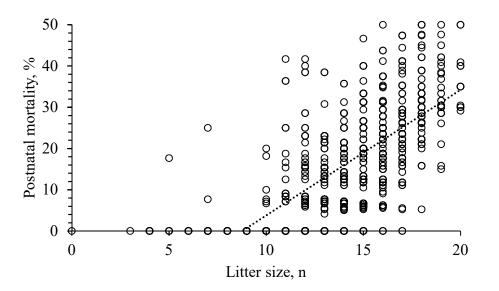
494 Fig. 6: Relation between body condition score and nest building score (F  $_{2, 805} = 3.8$ ; P = 0.022) 



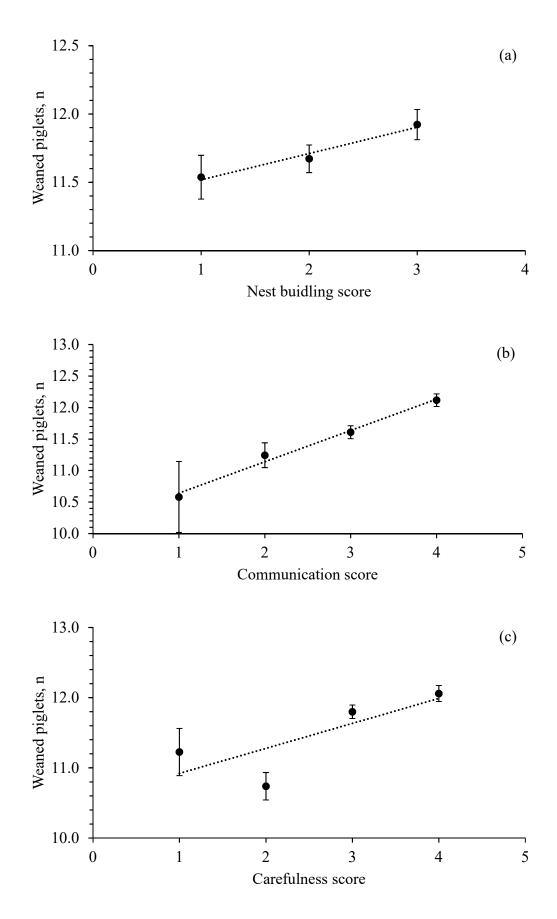
497 Fig. 7: Relation between sow parity number and behavioural scores: (a) sow communication to piglets 498 (F  $_{1,805} = 14.3$ ; P < 0.001); (b) sow carefulness to piglets (F  $_{1,805} = 15.7$ ; P < 0.001) 499



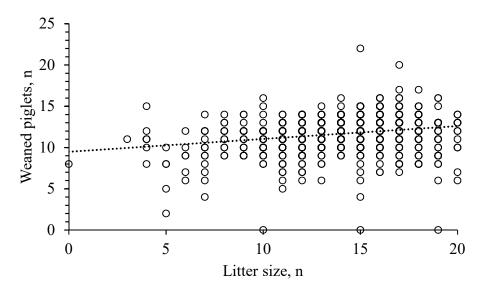
500 501 Fig. 8: Relation between postnatal mortality and behavioural scores: (a) sow communication to piglets 502 503  $(F_{1,799} = 13.7; P < 0.001);$  (b) sow carefulness to piglets  $(F_{1,799} = 6.2; P = 0.013)$ 



505 Fig. 9: Relation between litter size and postnatal mortality (F  $_{1,799} = 695.1$ ; P < 0.001) 



507 Fig. 10: Relation between number of weaned piglets and behavioural scores: (a) nest building (F  $_{1,799}$  = 508 6.8; P = 0.009); (b) sow communication to piglets (F  $_{1,799}$  = 14.0; P < 0.001); (c) sow carefulness to 509 piglets (F  $_{1,799}$  = 6.8; P = 0.009)



511 Fig. 11: Relation between number of weaned piglets and litter size at birth (F  $_{1,799} = 42.1$ ; P < 0.001)